TOWN OF RIMBEY SPECIAL COUNCIL MEETING AGENDA 2024 BUDGET

AGENDA FOR SPECIAL COUNCIL MEETING 2024 BUDGET MEETING OF THE TOWN COUNCIL TO BE HELD ON WEDNESDAY MARCH 6, 2024 AT 9:00 AM IN COUNCIL CHAMBERS OF ADMINISTRATION BUILDING, 4938 50TH AVENUE. RIMBEY, ALBERTA.

1		Order Special Council Meeting rd of Attendance	
2.	Agenda	Approval and Additions	1
7.	New an	d Unfinished Business	
	7.1	2024 Capital Budget and 4 Year Plan Reserves 2024 Grant Funded Projects 2024 Annual Equipment Replacement Program	3-9 11 13 15
		Tagish Capital Projects 2024 Projections Truck Estimates Trailer Estimates	17-25 27-53 55-81 83
	7.2	Debt Management 2024 Comparable Tax Rate 2024 Operating Budget and 3 Year Plan General Municipal Public Works – Roads Public Works – Roads Public Works - Storm Sewer Public Works - Water Public Works - Wastewater. Public Works - Garbage Services. Recycle Pick Up and Transfer Station. Yard Waste Cemetery. RV Park. Recreation. Pool Parks. Fitness Centre. Arena. Programs. Community Centre Curling Club. RCMP. Animal Bylaw	83 87-89 91 93 95 97 99 101 103 105 107 109 111 113 115 117 119 121 123 125 127 129 131 133
		Community Policing Emergency Management. Council Administration General Administration Development Economic Development Beatty Heritage House Library Historical Society Blindman Youth Action Building FCSS and Community Groups Red Deer Watershed Alliance	135 137 139 141 143 145 147-157 159-165 167 175 177-223 225-244

4938-50th Ave P.O. Box 350 Rimbey, Alberta TOC 2J0 Tel: 403.843.2113



2024 CAPITAL PROJECTS

2 of 244

Town of Rimbey 2024 Capital Budget and 4 Year Plan								
Planned Capital Additions	2024	2024 Funding	2025	2026	2027	2028	Future Projects	
Council								
Council Tablets			18,000					
			,					
Buildings								
Town Office - Flooring				25,000				
Paint and flooring (Mayor's office)			3,700					
Scout Hall Demolition							68,400	
Water Tower - complete demolition							450,000	
IT (Annual Program)								
5 workstation replacements, 1 laptop replacement, WatchGuard T40-W Firewall, HPE Tower Server					55,000			
Watehouard 140-W Filewall, file Tower Server		IT annual			55,000			
Workstation replacements (6 per year)	14,000	reserves	14,000	16,000	16,000	16,000		
Community Policing (Annual Program)							80.000	
New vehicle							80,000	
Dash/Body Cam/ Radio Upgrade/								
e ticketing software	25,000	MSI/LGFF						
Dublic Works (Equipment replacement enough								
Public Works (Equipment replacement annual program)								
		Annual						
		Equipment						
2009 Chev Regular Cab replacement	65,000	Reserves						
2012 Ford F150 Crew Cab replacement				78,000				
2013 Ford F150 Regular Cab replacement				74,000				
Husqvarna Zero-turn Mower			17,800					
2012 JD Backhoe replacement			151,000					
2008 JD 770D Road Grader							300,000	
1991 Ford Dump truck						169,000	10.000	
1999 International Compost Truck 2005 IHC Sanding Truck							18,000 65,000	
2005 Inc Sanding Truck 2011 NH Skidsteer, Flail Mower and snowblower							100,000	
2011 NH Sklusteer, Flair Mower and Showblower 2010 John Deere tractor				36,700			100,000	
		Annual		30,700				
		Equipment						
Flat Bed Trailer for PW - to replace Stolen one	25.000	Reserves						
Dublic Marder (Decide)								
Public Works (Roads)								
Concrete/asphalt crushing			100,000		100,000			
Streetlights 56 Ave, 53 Ave, 46 St								
							-	
		Road						
	29,800	Reserves				35,000		
SB-90 35 Ave.	29,800	Reserves				55,000		



		Town of Rim	bey				
2024 Capital Budget and 4 Year Plan							
Planned Capital Additions	2024	2024 Funding	2025	2026	2027	2028	Future Projects
Water/Wastewater							
		Water/waste water reserve					
Water Meters	50,000	(Baytex)	50,000	50,000			
Main Water Valve 6 valves and 3 hydrants	80,000	Reserves			45,000		
Fire Hydrant replacement - 3 hydrants			60,000		60,000		
CC Stand replacement	12,000	Reserves		12,000		12,000	
Camera and flush various underground sanitary							
mains			20,000			20,000	
East Stormwater Pond Construction and Outfall							
Line to 51 St							897,000
Raw water supply 54 Ave and 45 St to New							
Reservoir							735,800
West Stormwater Pond Construction & Storm							
Installations							796,200
Street Improvements							
Paving behind Town Office to cemetery and north							
on the west side of the United Church			35,700				
Repave RCMP Parking lot			31,200				
RCMP Concrete repairs			5,700				
51 Street from 46 Ave to 51 Ave water mains,							
sanitary mains, water/sewer services, curb, gutter,							
sidewalk and pavement							2,811,303
53 Avenue - 50 St to 51 St - complete rebuild					1,182,500		
Drader Crescent Road Paving, Concrete work -							
From 56th Ave to Laneway	221,000	MSI					
51 Avenue - 50 St to 51 St - complete rebuild				1,378,300			
42 Street, Road Paving, (Tim Horton's service road)							
42 Street - from 53 Ave. to 54th Ave. (Hiway 20)			176,365				
53 Avenue (south of Tim Horton's Development)			205,398				
43 St Road construction - 50 Ave to 54 Ave (Local							
Improvement Project) Conceptual estimate 1.1m,							
Design work in 2023			890,298				
54 Ave Road Const 44 St to Hwy 20			536,100				1,052,700
Recycle Depot							
Building upgrades			12,360				
Burn pit cleaning and upgrades				6,500			
Planning and Development							
Bergum Property ASP							40,000
Darks (Annual Dragram)							
Parks (Annual Program) Tree Replacement 50 Street (53 Ave-54 Ave) 48							
Trees							
Tree Replacement on 52 Ave between 48 St and 50			10 500				
St 30 trees @450/tree			13,500				
Tennis Courts						150,000	



		Town of Rim	bev				
		tal Budget ar	-	an			
Planned Capital Additions	2024	2024 Funding	2025	2026	2027	2028	Future Projects
10 bike racks for downtown area			6,850				
Cemetery							
4 New Pillow Blocks (West Haven)	25,000	Reserves			28,000		
Recreation							
Pool							
Spray Park Flow through system	60,000	Annual Reserves					
Community Center Community Center - Stage curtains			20,000				
Hvac Unitsx 8			20,000				600,000
		Annual					,
North Wall - Insulate and Tin-Estimate	20,000	reserves					
Arena							
Hot water tanks x 2			12,000				
Ice Plant							750,000
Fitness Center							
Fitness Center - Equipment			12,000			15,000	
Total Planned Capital Additions	626,800		2,391,971	1,676,500	1,486,500	417,000	9,024,403
Funding Sources							
Beginning Reserve Balance	3,517,094		4,427,360	2,911,663	1,895,617	1,074,697	
				. , -	. ,		
LGFF Capital Grant	465,628		517,248	296,423	296,423	296,423	
MSI Capital Grant carryforward	427,331						
AB Transporation							
FGTF	160,698		150,000	150,000	150,000	150,000	
FGTF carryforward	229,271						
Total Grant Funds Available	1,282,928		667,248	446,423	446,423	446,423	
Donated and contributed funding:							
Cemerery Perpetual Care							
Annual program contributions	160,968		164,992	169,117	173,345	177,679	
Baytex guaranteed \$50,000	50,000		,	,	,	/	
Ponoka County capital contribution	43,170		44,033	44,914	45,812	46,729	
Borrowing - Local Imp Debenture							
Total Grant and other funding	1,537,066		876,274	660,454	665,580	670,830	
Total Planned Capital Additions	626,800		2,391,971	1,676,500	1,486,500	417,000	
Unexpended Grant Revenue							
Ending Reserve Balance	4,427,360		2,911,663	1,895,617	1,074,697	1,328,527	



Town of Rimbey 2024 Capital Budget and 4 Year Plan								
Planned Capital Additions	2024	2024 Funding	2025	2026	2027	2028	Future Projects	
Not included in Capital Budget for 2024							-	
Proposed Dog Park								
Estimates								
Fencing \$37,000	37,000							
Benches/Poop Bags and Dispenser, etc.	8,000							
Grass seed and fertilizer	5,000							
	50,000							



TOWN OF RIMBEY RESERVES - 2024

Reserve Balances	2021 Ending	2022 Ending	2023 Ending	2024 Ending
Unrestricted Surplus	2,774,444	1,146,650	1,572,817	1,557,817
Operating Reserves:				
Community Policing	40,000	40,000	40,000	40,000
Snow Removal	140,000	140,000	140,000	140,000
Special Projects	56,135	49,916	42,766	42,766
Annual Programs:				
IT Replacement	69,733	48,987	34,873	54,816
Community Policing	9,653	14,906	20,290	25,809
Vehicles and Equipment	26,808	251,294	287,667	234,948
Pool Equipment	38,992	94,630	115,408	86,331
Parks	16,941	164,787	55,247	61,871
Fitness Center	9,944	11,559	1,357	3,054
Arena	153,295	141,285	124,147	158,091
Community Center	79,634	90,140	71,168	62,206
Buildings				
Roads	188,275	282,724	483,946	454,146
Water/wastewater	719,167	719,167	216,656	124,656
Recycle	20,451	70,451	43,471	43,471
Cemetery	20,216	16,336	16,336	6,336
Streetlights	102,812	102,812	94,959	94,959
Recreation		39,881	81,958	125,128
Municipal Reserve	74,028	74,028	74,028	74,028
Total reserve balance	4,540,527	3,499,553	3,517,094	3,390,433



TOWN OF RIMBEY GRANT FUNDED PROJECTS Budget 2024

	Canada Community			Alberta	
	Building Fund	BMTG/MSI/LGFF	AMWWP	Transportation	Total
Balance December 31, 2023	229,271	427,331			656,602
2024 Allocation	160,698	465,628			626,326
Available funding	389,969	892,959	0	0	1,282,928
2024 Capital Projects					
					0
Drader Crescent Overlay		221,000			221,000
Community Policing					
Dash/Body Cam/ Radio Upgrade/					0
E ticketing software		25,000			25,000
					0
Estimated total costs	0	246,000	0	0	246,000
Unexpended Grant Revenue	389,969	646,959	0	0	1,036,928



TOWN OF RIMBEY ANNUAL EQUIPMENT REPLACEMENT

	2023 Budget	2024 Budget	2025 Plan	2026 Plan	2027 Plan
Expenditures					
Information Technology	33,115	33,943	34,791	35,661	36,552
Community Policing	5,384	5,519	5,657	5,798	5,943
Vehicles and equipment	36,373	37,282	38,214	39,169	40,149
Water & Sewer	0	50,000	50,000	50,000	50,000
Pool	20,778	30,923	30,923	30,923	30,923
Parks	6,461	6,623	6,788	6,958	7,132
Fitness Center	1,656	1,697	1,740	1,783	1,828
Arena	33,116	33,944	34,792	35,662	36,554
Community Center	10,769	11,038	11,314	11,597	11,887
Ponoka County	42,077	43,170	44,033	44,914	45,812
Total Expenditures	189,728	254,138	258,253	262,466	266,780

Beginning in 2019 an Annual Equipment Replacement Program has been implemented.

Capital needs have been projected for each department for the next 25 years and operating funds have been allocated annually to each of the replacement programs.

Vehicles and Equipment:

The Vehicles and Equipment Replacement Program is adequately funded until 2024. In future budgets the annual allocation will need to be increased or the equipment replacements may be delayed until either adequate funding is in place or alternate funding is used.

Parks:

The Parks Equipment Replacement Program is adequately funded until 2028.

Arena:

The Arena Equipment Replacement Program is adequately funded until 2028.





 (403) 346-7710
 #104, 230 LAKE STREET RED DEER COUNTY, AB T4E 1B9
 www.tagish-engineering.com

February 15, 2024

File#: RB00 Sent by: Mail

Town of Rimbey Box 350 Rimbey, Alberta T0C 2J0

ATTENTION: Craig Douglas, CAO

Dear Sir;

RE: 2024 Capital Budget Estimate

Tagish Engineering has been requested to provide conceptual estimates for several projects for consideration in the Town's 2024 Capital Budget.

2024 – Capital Budget:

1. **Project: Water Valve and Hydrant Replacement - (up to \$80,000)**

This project includes the replacement up to six (6) non-functioning water main valves and up to three (3) non-functioning hydrants. The valves that will be selected for this program are valves that leak through the packing and are unable to be operated and hydrants that are in poor condition with replacement parts very expensive or not available at all. Less valves and hydrants can be completed dependent on the Town's budget.

2. Project: South Lagoon Berm Repair – (\$30,000)

There are two berm blowouts at the South Lagoon that are in need of repair. These repairs should be completed by a Contractor in the Spring when weather conditions permit.

3. Project: 42 Street. Road Paving, 42 Street – from 53 Ave. to 54th Ave (Hwy. 20). – (\$176,365)

The project includes reshaping the existing gravel base and adding a 100mm lift of asphaltic pavement for the service road off of Highway 20 into the Tim Horton's Commercial Area.

4. Project: Drader Crescent Road Paving, Concrete Work – From 56th Ave. to Laneway – (\$220,464)

The project includes asphalt milling, 50mm asphalt overlay, approximately 150m of concrete curb replacement and landscaping reinstatement. The project limits are from 56th Avenue to the laneway, replacing the poorest section of concrete and asphalt work within Drader Crescent.





 (403) 346-7710
 #104, 230 LAKE STREET RED DEER COUNTY, AB T4E 1B9
 www.tagish-engineering.com

Closing:

It is recognized that there are multiple projects listed above which may not all be able to be completed within the 2024 budget. Tagish Engineering has provided discussion comments for each to help assist the Town in selecting prospective projects for 2024 and subsequence years.

Projects estimates have been completed as stand alone projects with contingency and engineering. If multiple projects are to be completed as part of a program, contingency and engineering can be lowered.

We would ask that Capital Budget be approved as soon as possible. The quicker the turn around, the quicker we can get projects designed and tendered to get the Town the best possible prices.

Yours truly, TAGISH ENGINEERING LTD.

Lloyd Solberg, P. Eng. Project Manager

RB00_20240215_LTR_2024 Capital Plan



Town of Rimbey

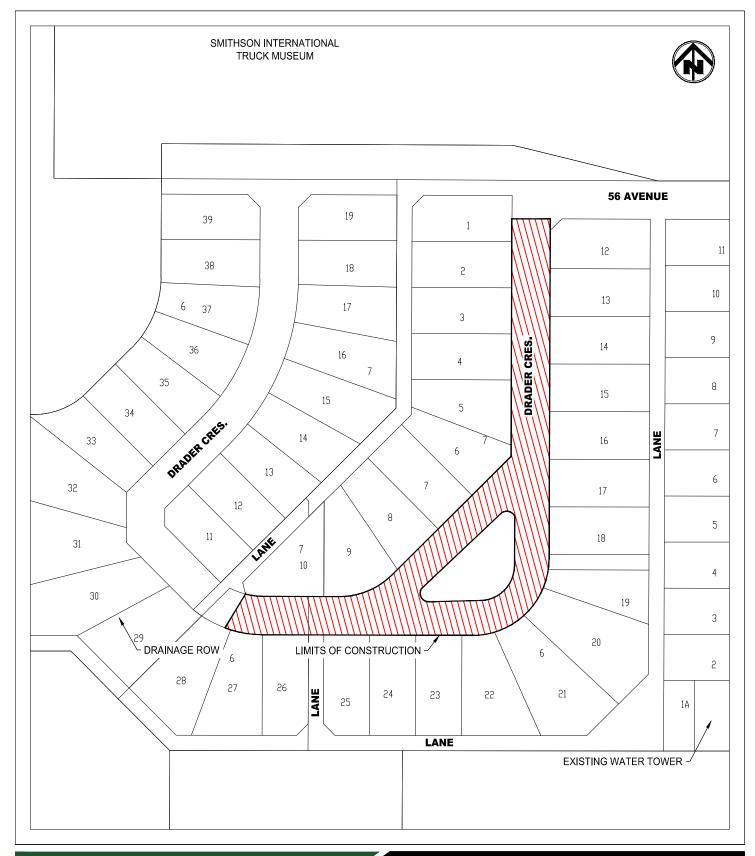
Town of Rimbey SCHEDULE OF QUANTITIES 42nd St - 53 Ave to 54 Ave (Tim Hortons Service Road)

Preliminary Estimate

42na 5	ot - 53 Ave to	54 Ave (TIM Hortons Service Road)				
Date:	February 15	5, 2024			Prepared: NG	Reviewed: LS
ITEM	SECTION	DESCRIPTION	QUANTITY	UNIT	UNIT PRICE	TOTAL
SCHEE	DULE A - GE	NERAL				
1.00	01 29 00	Mobilization and bonding	1	LS	\$12,000.00	\$12,000.00
1.01	01 21 00	Hydrovac allowance	1	PCS	\$5,000.00	\$5,000.00
1.02	01 55 26	Traffic control	1	LS	\$3,500.00	\$3,500.00
1.03	01 57 13	Erosion & sediment control	1	LS	\$5,000.00	\$5,000.00
				SCHEDU	ILE A SUBTOTAL	\$25,500.00
SCHEE	DULE B - SU	IRFACE IMPROVEMENTS				
2.00	32 01 16	Asphalt cold milling	100	sq.m.	\$25.00	\$2,500.00
2.01	32 11 17	Reshape granular roadbed	1575	sq.m.	\$5.00	\$7,875.00
2.02	32 01 18		420	tonne	\$45.00	\$18,900.00
2.03	31 24 13	Road base failure - Remove and dispose material to a depth of 250mm (PROVISIONAL)	100	sq.m.	\$60.00	\$6,000.00
2.04	32 12 14		1575	sq.m.	\$2.00	\$3,150.00
2.05	32 12 16	Asphalt concrete paving Type 5b(2) 100mm depth (2				
0.00	20 47 02	lifts)	420	tonne L.S.	\$170.00	\$71,400.00
2.06	32 17 23	Pavement Marking	1	L.S.	\$3,000.00	\$3,000.00
				SCHEDU	ILE B SUBTOTAL	\$112,825.00
SCHEE	DULE C - CC	ONTINGENCY AND ENGINEERING				
3.00		Contingency (15% of Schedules A + B)	1	L.S.	\$20,748.75	\$20,748.75
3.01		Engineering and Testing (12.5%)	1	L.S.	\$17,290.63	\$17,290.63
				SCHEDU	ILE C SUBTOTAL	\$38,039.38
SUMM	ARY OF SC	HEDULES				
				SCHEDU	ILE A SUBTOTAL	\$25,500.00
				SCHEDU	LE B SUBTOTAL	\$112,825.00
				SCHEDU	LE C SUBTOTAL	\$38,039.38
				Т	OTAL ESTIMATE	\$176,364.38

Note: This estimate is based on preliminary designs and should only be used for probable cost budgeting purposes. All estimates are based on 2023 pricing. Future construction costs are subject to change.





PROJECT	TITLE					
DRADER CRES SURFACE IMPROVEMENTS		LIMITS	OF CON	STRUCTI	NC	
TAGISH #104, 230 LAKE STREET RED DEER COUNTY AB T4E 1B9 403.346.7710 www.tagish-engineering.com	CLIENT	TOWN OF RIM	IBEY, ALE	BERTA		SHEET
	scale of 244 ^{1,500}	DATE FEB 07, 2024	DRAWN KH	DESIGN LS	APPRVD GS	F01



Town of Rimbey
Drader Crescent

Drader	Crescent					Page 1 of
Date:	February 9,	2024			Prepared: KH	Reviewed: LS
ITEM	SECTION	DESCRIPTION	QUANTITY	UNIT	UNIT PRICE	TOTAL
SCHEE	OULE A - GE	- ENERAL	•			
1.00	01 29 00	Mobilization and bonding	1	LS	\$14,000.00	\$14,000.00
1.01	01 21 00	Hydrovac allowance	1	PCS	\$3,000.00	\$3,000.00
1.02	01 55 26	Traffic control	1	LS	\$3,000.00	\$3,000.00
					LE A SUBTOTAL	\$20,000.00
SCHEE	OULE B - SU	JRFACE IMPROVEMENTS			··· ·	, .,
2.00	32 01 16	Asphalt cold milling (2m along both edges)	1400	sq.m.	\$15.00	\$21,000.00
2.01	02 41 16	Asphalt Saw-cutting and removal (various depths and widths)	150	lin.m	\$12.00	\$1,800.00
2.02	31 24 13	Road base failure - Remove and dispose material to a depth of 250mm (PROVISIONAL)	100	sq.m.	\$60.00	\$6,000.00
2.03	32 12 14		3800	sq.m.	\$2.00	\$7,600.00
2.04	32 12 16	Asphalt concrete paving Type 5b(2) 50mm depth (asphalt overlay)	500	tonne	\$170.00	\$85,000.00
2.05	33 05 15	Adjust Manholes and Valves a) Manholes	8	ea.	\$300.00	\$2,400.00
		b) Valves	9	ea.	\$300.00	\$2,700.00
2.06	03 05 13	Supply and Place lean Concrete Slurry Mix, 10MPA (150mm depth @ varying widths)	7	cu.m.	\$560.00	\$3,920.00
2.07	32 13 14	Remove and replace 250mm rolled & gutter	150	lin.m.	\$180.00	\$27,000.00
2.08	32 91 19	Topsoil placement and finish grading - 150mm depth	150	sq.m.	\$12.00	\$1,800.00
2.09	32 92 19	Mechanical Seeding	150	sq.m.	\$5.00	\$750.00
				SCHEDU	LE B SUBTOTAL	\$159,970.00
SCHEE	OULE C - CO	DNTINGENCY AND ENGINEERING				
3.00		Contingency (10% of Schedules A + B)	1	L.S.	\$17,997.00	\$17,997.00
3.01		Engineering and Testing (12.5%)	1	L.S.	\$22,496.25	\$22,496.25
				SCHEDU	LE C SUBTOTAL	\$40,493.25
SUMM	ARY OF SC	HEDULES				
				SCHEDU	ILE A SUBTOTAL	\$20,000.00
				SCHEDU	LE B SUBTOTAL	\$159,970.00
				SCHEDU	LE C SUBTOTAL	\$40,493.25
				Т		\$220,463.25
					-	

Note: This estimate is based on preliminary designs and should only be used for probable cost budgeting purposes. All estimates are based on 2024 pricing. Future construction costs are subject to change.





2023 GMC SIERRA 1500 4WD CREW CAB 147 PRO

Print (https Page1500/



Stock #: 23182 VIN: 3GTUUAED7PG327735

ABOUT THIS VEHICLE

92

	1	\$	٤ ⁰
KILOMETRES 13	CONDITION New	BODY STYLE Truck	ENGINE 8 Cylinder Engine
EXTERIOR COLOUR White	Solution States	ድርጉ # OF PASSENGERS 5	DOORS 4
	CITY FUEL		
FUEL TYPE Gas	ECONOMY 16	ECONOMY 14.6	COLOUR Summit White

Sierra 1500 Crew PRO 4WD

STANDARD EQUIPMENT

FEATURES

Air Conditioning	Daytime Running Lights
All Wheel Drive	Driver Side Airbag
AM/FM Stereo	Keyless Entry
Bench Seating	Lane Departure Warning
Block Heater	MP3 CD Player 29 of 244



Passenger Airbag

Power Locks

Power Steering

Power Windows

Stability Control Tilt Steering Traction Control

OPTIONS

MECHANICAL

Rear axle, 3.42 ratio (Included and only available with (L3B) 2.7L TurboMax engine.)

Pickup bed (Deleted when (ZW9) pickup bed delete is ordered on Regular Cab models.)

GVWR, 7000 lbs. (3175 kg) (Requires Crew Cab or Double Cab 4WD model and (L3B) 2.7L TurboMax engine. Requires Double Cab 4WD model and (L84) 5.3L EcoTec3 V8 engine.)

Push Button Start

Automatic Stop/Start (Not available with (FHS) E85 FlexFuel capability.)

Transfer case, single speed, electronic Autotrac with push button control (4WD models only)

Suspension Package, Standard

Four wheel drive

Battery, heavy-duty 730 cold-cranking amps/80 Amp-hr, maintenance-free with rundown protection and retained accessory power (Included and only available with (L84) 5.3L EcoTec3 V8 engine or (L3B) 2.7L TurboMax engine.)

EXTERIOR

Wheel, 17" x 8" (43.2 cm x 20.3 cm) full-size, steel spare

Tire carrier lock keyed cylinder lock that utilizes same key as ignition and door (Deleted with (ZW9) pickup bed delete.)

Bumper, front chrome lower (Requires (VJH) rear chrome bumper and (E63) pickup bed. Required with (UD7) Rear Park Assist or (PQA) 1SA Safety Plus Frame, fully-boxed, hydroformed front section

Recovery hooks, front, frame-mounted, Black (Included with 4WD models or included and only available on 2WD models with (PQA) 1SA Safety Plus Package or (WBP) Graphite Edition. Available on 2WD models as an SEO option.) (Included with 4WD models or included on 2WD models with (PQA) 1SA Safety Plus P

Cargo tie downs (12), fixed, rated at 500 lbs per corner

Steering, Electric Power Steering (EPS) assist, rackand-pinion

Brakes, 4-wheel antilock, 4-wheel disc with DURALIFE rotors

Capless Fuel Fill

Exhaust, single outlet

Exhaust, aluminized stainless-steel muffler and tailpipe

-

Package on 1SA unless ordered with (WBP) Graphite Edition.)

Bumper, rear chrome with bumper CornerSteps (Requires (V46) front chrome bumper and (E63) pickup bed.)

CornerStep, rear bumper

us Grille (Chrome header with flat black grille insert 31 of **b44s**)



Taillamps, LED LED signature taillight and Fadeon/Fade-off animation, incandescent stop, turn and reverse light

Mirrors, outside manual, Black (Not available on Regular Cab models.)

Glass, solar absorbing, tinted

Lamps, cargo area, cab mounted integrated with centre high mount stop lamp, with switch in bank on left side of steering wheel Tailgate, standard (Deleted with (ZW9) pickup bed delete.)

Tailgate, gate function manual, no lift assist (Deleted with (ZW9) pickup bed delete or (QK2) GMC MultiPro Tailgate.)

Tailgate and bed rail protection caps, top

Tailgate, locking utilizes same key as ignition and door (Deleted with (ZW9) pickup bed delete or (QK2) GMC MultiPro Tailgate.)

Door handles, Black grained

ENTERTAINMENT

Audio system feature, 6-speaker system (Requires Crew Cab or Double Cab model.)

INTERIOR

Seat adjuster, driver 4-way manual

Seat adjuster, passenger 4-way manual

Seat, rear 60/40 folding bench (folds up), 3passenger (includes child seat top tether anchor) (Not available with Regular Cab model.)

Steering wheel, urethane

Instrument cluster, 6-gauge cluster featuring speedometer, fuel level, engine temperature, tachometer, voltage and oil pressure

Driver Information Centre, 3.5" diagonal monochromatic display

Exterior Temperature Display, located in radio display

Brake lining wear indicator

Power outlet, front auxiliary, 12-volt

Air conditioning, single-zone manual

Air vents, rear (Not available with Regular Cab model.)

Mirror, inside rearview, manual tilt

Assist handles front A-pillar mounted for driver and passenger, rear B-pillar mounted

+

SAFETY

*Standard Equipment is the default equipment supplied for the Make and Model of this vehicle, but may not represent the final vehicle with additional / altered equipment options.

SIMILAR VEHICLES



Passenger Airbag

Power Locks

Power Steering

Power Windows

Stability Control Tilt Steering Traction Control

OPTIONS

MECHANICAL

Rear axle, 3.42 ratio (Included and only available with (L3B) 2.7L TurboMax engine.)

Pickup bed (Deleted when (ZW9) pickup bed delete is ordered on Regular Cab models.)

GVWR, 7000 lbs. (3175 kg) (Requires Crew Cab or Double Cab 4WD model and (L3B) 2.7L TurboMax engine. Requires Double Cab 4WD model and (L84) 5.3L EcoTec3 V8 engine.)

Push Button Start

Automatic Stop/Start (Not available with (FHS) E85 FlexFuel capability.)

Transfer case, single speed, electronic Autotrac with push button control (4WD models only)

Suspension Package, Standard

Four wheel drive

Battery, heavy-duty 730 cold-cranking amps/80 Amp-hr, maintenance-free with rundown protection and retained accessory power (Included and only available with (L84) 5.3L EcoTec3 V8 engine or (L3B) 2.7L TurboMax engine.)

EXTERIOR

Wheel, 17" x 8" (43.2 cm x 20.3 cm) full-size, steel spare

Tire carrier lock keyed cylinder lock that utilizes same key as ignition and door (Deleted with (ZW9) pickup bed delete.)

Bumper, front chrome lower (Requires (VJH) rear chrome bumper and (E63) pickup bed. Required with (UD7) Rear Park Assist or (PQA) 1SA Safety Plus Frame, fully-boxed, hydroformed front section

Recovery hooks, front, frame-mounted, Black (Included with 4WD models or included and only available on 2WD models with (PQA) 1SA Safety Plus Package or (WBP) Graphite Edition. Available on 2WD models as an SEO option.) (Included with 4WD models or included on 2WD models with (PQA) 1SA Safety Plus P

Cargo tie downs (12), fixed, rated at 500 lbs per corner

Steering, Electric Power Steering (EPS) assist, rackand-pinion

Brakes, 4-wheel antilock, 4-wheel disc with DURALIFE rotors

Capless Fuel Fill

Exhaust, single outlet

Exhaust, aluminized stainless-steel muffler and tailpipe

-

Package on 1SA unless ordered with (WBP) Graphite Edition.)

Bumper, rear chrome with bumper CornerSteps (Requires (V46) front chrome bumper and (E63) pickup bed.)

CornerStep, rear bumper

us Grille (Chrome header with flat black grille insert 35 of **bals**)



Passenger Airbag

Power Locks

Power Steering

Power Windows

Stability Control Tilt Steering Traction Control

OPTIONS

MECHANICAL

Rear axle, 3.42 ratio (Included and only available with (L3B) 2.7L TurboMax engine.)

Pickup bed (Deleted when (ZW9) pickup bed delete is ordered on Regular Cab models.)

GVWR, 7000 lbs. (3175 kg) (Requires Crew Cab or Double Cab 4WD model and (L3B) 2.7L TurboMax engine. Requires Double Cab 4WD model and (L84) 5.3L EcoTec3 V8 engine.)

Push Button Start

Automatic Stop/Start (Not available with (FHS) E85 FlexFuel capability.)

Transfer case, single speed, electronic Autotrac with push button control (4WD models only)

Suspension Package, Standard

Four wheel drive

Battery, heavy-duty 730 cold-cranking amps/80 Amp-hr, maintenance-free with rundown protection and retained accessory power (Included and only available with (L84) 5.3L EcoTec3 V8 engine or (L3B) 2.7L TurboMax engine.)

EXTERIOR

Wheel, 17" x 8" (43.2 cm x 20.3 cm) full-size, steel spare

Tire carrier lock keyed cylinder lock that utilizes same key as ignition and door (Deleted with (ZW9) pickup bed delete.)

Bumper, front chrome lower (Requires (VJH) rear chrome bumper and (E63) pickup bed. Required with (UD7) Rear Park Assist or (PQA) 1SA Safety Plus Frame, fully-boxed, hydroformed front section

Recovery hooks, front, frame-mounted, Black (Included with 4WD models or included and only available on 2WD models with (PQA) 1SA Safety Plus Package or (WBP) Graphite Edition. Available on 2WD models as an SEO option.) (Included with 4WD models or included on 2WD models with (PQA) 1SA Safety Plus P

Cargo tie downs (12), fixed, rated at 500 lbs per corner

Steering, Electric Power Steering (EPS) assist, rackand-pinion

Brakes, 4-wheel antilock, 4-wheel disc with DURALIFE rotors

Capless Fuel Fill

Exhaust, single outlet

Exhaust, aluminized stainless-steel muffler and tailpipe

-

Package on 1SA unless ordered with (WBP) Graphite Edition.)

Bumper, rear chrome with bumper CornerSteps (Requires (V46) front chrome bumper and (E63) pickup bed.)

CornerStep, rear bumper

us Grille (Chrome header with flat black grille insert 37 of **844**s)



Taillamps, LED LED signature taillight and Fadeon/Fade-off animation, incandescent stop, turn and reverse light

Mirrors, outside manual, Black (Not available on Regular Cab models.)

Glass, solar absorbing, tinted

Lamps, cargo area, cab mounted integrated with centre high mount stop lamp, with switch in bank on left side of steering wheel Tailgate, standard (Deleted with (ZW9) pickup bed delete.)

Tailgate, gate function manual, no lift assist (Deleted with (ZW9) pickup bed delete or (QK2) GMC MultiPro Tailgate.)

Tailgate and bed rail protection caps, top

Tailgate, locking utilizes same key as ignition and door (Deleted with (ZW9) pickup bed delete or (QK2) GMC MultiPro Tailgate.)

Door handles, Black grained

ENTERTAINMENT

Audio system feature, 6-speaker system (Requires Crew Cab or Double Cab model.)

INTERIOR

Seat adjuster, driver 4-way manual

Seat adjuster, passenger 4-way manual

Seat, rear 60/40 folding bench (folds up), 3passenger (includes child seat top tether anchor) (Not available with Regular Cab model.)

Steering wheel, urethane

Instrument cluster, 6-gauge cluster featuring speedometer, fuel level, engine temperature, tachometer, voltage and oil pressure

Driver Information Centre, 3.5" diagonal monochromatic display

Exterior Temperature Display, located in radio display

Brake lining wear indicator

Power outlet, front auxiliary, 12-volt

Air conditioning, single-zone manual

Air vents, rear (Not available with Regular Cab model.)

Mirror, inside rearview, manual tilt

Assist handles front A-pillar mounted for driver and passenger, rear B-pillar mounted

+

SAFETY

*Standard Equipment is the default equipment supplied for the Make and Model of this vehicle, but may not represent the final vehicle with additional / altered equipment options.

SIMILAR VEHICLES



2024 GMC SIERRA 1500 4WD CREW CAB 147 ELEVATION

2023 GMC SIERRA 1500 4WI

>



<

Please contact the dealership for verification of any information listed herein. Due to human error and other possible complications, we cannot guarantee the accuracy of the information included herein, despite all reasonable attempts being made to ensure its accuracy. The information may differ in specification, price, or any other listed characteristic herein.

Prices for the provinces of Ontario, Alberta and British Columbia include dealer-installed accessories, optional equipment physically attached to the vehicle, transportation charges and any applicable administration fees, but do not include taxes, insurance or licensing fees. For all other provinces (excluding Quebec), prices exclude taxes, insurance, licensing and other applicable fees. Price may not include dealer installed options, accessories, administration fees and other dealer charges. All prices are in Canadian Dollars unless otherwise stated and all financing is OAC. Please contact the dealership for more information.

D	<u>SALES</u>	888-841-6650

CONTACT US

() HOURS OF 244 PERATION





Mon - Fri Sat - Sun 8:00am - 5:00pm Closed

Select Default Location *



Buist Motor Products Ltd.[©] 2024 · <u>Sitemap (https://www.buistmotors.com/sitemap)</u> <u>Terms & Conditions (https://www.buistmotors.com/terms-conditions)</u> <u>Privacy Policy (https://www.buistmotors.com/privacy-policy)</u> · **T&Advantage**(<u>https://www.autotrader.ca/</u>)

ww.instagram.com/buist_motors/? ook.com/buistmotorproducts/)

20 04





OVERVIEW

Running Boards, 17-inch Painted Aluminum Wheels, Trailer Hitch, Remote Engine Start, 8-way Power Driver's Seat!

The Ford F-150 is for those who think a day off is just an opportunity to get more done.

The perfect truck for work or play, this versatile Ford F-150 gives you the power you need, the features you want, and the style you crave! With high-strength, military-grade aluminum construction, this F-15⁷ 9 we ughness. The interior design is first class, with simple to read text,...



KAN-000851	9-NORMAL, NE, 200851, PK092	10645 220231017 4815	ULT C W CERTCERTCERT TRD RAMPBUMPC	AMPBOOK EXFL ROTA	016605 🕅 1FTFW	1E81 PKF65403 NE
	LE DESCRIPTION -150 2023 F-150 4X4 SUPER 157" WHEELBASE 3.5L V6 ECOBOOST ENC ELECTRONIC 10-SPD AN	OXFORD WH	РК F65403 те сloth 40/20/40	Canadä EN Fuel Consumption / Consommation de L/100		Gasoline Vehicle Véhicule à essence Annual fuel COSt for an annual distance of 20,000 km, and an average fuel price of \$1,25 per litre
STANDARD EQUIPMENT ETANDARD EQUIPMENT ETANDARD EQUIPMENT AUTO HIGH BEAMS - AUTO HIGH BEAMS - DAYTIME RUNNING LIGHTS - DEFROSTER, REAR W/PRIVACY - EASY FUEL CAPLESS FILLER - FOG LAMPS - FULL Y BOXED STEEL FRAME - HEADLAMPS - AUTOLAMP (ON/OFF) - PICKUP BOX TIE DOWN HOOKS - POWER TAILGATE LOCK - TAILGATE, REMOVABLE W/LOCK - TOW HOOKS - TRAILER SWAY CONTROL	CHARGE IN THE BASE PRICE BELOW INTERIOR • 1TOUCH UP/DWN DRV/PASS V • DOOR LOCKS, POWER • GRAB HANDLES, DRVR/PASS • ILLUMINATED ENTRY • OUTSIDE TEMP & COMPASS • POWER POINT, FRONT • STEERING WHEEL, TILT/TELES • TACHOMETER • VISORS, DUAL MIRRORS	AUTO HOLD BLIS W/CROSS TRAFFIC DYNAMIC HITCH ASSIST FORDPASS CONNECT™ LANE-KEEPING SYSTEM	SAFETY/SECURITY • AIR BAGS, SIDE • AIRBAGS, SIDE • PERIMETER ALARM • ROLL STABILITY CONTROL • SAFETY BELTS, ADJUSTABLE • SOS POST CRASH ALERT SYST • STOP LAMP, HIGH MOUNT CTR • TIRE PRESSURE MONITOR SYS WARRANTY • 3 YR/60,000 KM BASIC • SYEAR/100,000 KM POWERTRAIN ROADSIDE ASSISTANCE 24 HRS	from / Les camionnettes ordinaires font entre 8.9 - 19.8 Le/100 km L is gasoline litre equivalent	10.3 highway route oxide Rating / Indice de dioxyde	10 Best/meilleur s du tuyau d'échappement seulement s méthodes d'essai et des
INCLUDED ON THIS VEHICLE EQUIPMENT GROUP 301A *XLT SERIES •BOXLINK CARGO SYSTEM •ELECTRONIC AUTO TEMP CONTROL •a-WAY POWER DRIVERS SEAT OPTIONAL EQUIPMENT/OTHER 2023 MODEL YEAR FEDERAL EXCISE TAX 17' SILVER PAINTED ALUMINUM 3.5L V6 ECOBOOST ENGINE 265/70817 BSW ALL-TERRAIN 3.55 ELECTRONIC LOCK RR AXLE 7150/ GVWR PACKAGE BLACK VINYU FLOOR COVENING BLACK VINYE FLOOR COVENING BLACK VINGUE FOR COVENING BLACK VINGUE FOR COVENING SID PLATES 50 STATE EMISSIONS CLASS IV TRAILER HITCH REMOTE START SYSTEM 136 LITRE/ 36 GALLON FUEL TANK INTEGRATED THLR BRAKE CNTRL LED BOX LIGHTING	(MSRP)* 2,180.00 100.00 - 300.00 550.00 NO CHARGE 600.00 120.00 NO CHARGE 350.00 350.00 280.00		\$62,900.00	actual fuel consumption will vary. For more information visit Vehicles.nrcan.gc.ca U.s. GOVERNMENT SAFETY R. COTES DE SÉCURITÉ DU GOUVERNEM Overall Vehicle Score / Cote globale du véhicule Frontal Crash Collision frontale Side Crash Collision latérale Front seat / Siège arrière	consommation de carburant Pour plus d'information visite Vehicules.r ATINGS ENT AMÉRICAIN *	realle du vehicula variera. 27 Cann.gc.ca FordPass Connect FordPass Connect Conset Conset Conset Conset Conset Conset Conset Conset Conset Conset Conset Conset Conset Conset Conset Conset Conset Conset Conset Conset Conset Conset Conset Conset Conset Conset Conset Conset Conset Conset Conset Conset Conset Conset Conset Conset Conset Conset Conset Conset Conset Conset Conset Conset Conset Conset Conset Conset Conset Conset Conset Conset Conset Conset Conset Conset Conset Conset Conset Conset Conset Conset Conset Conset Conset Conset Conset Conset Conset Conset Conset Conset Conset Conset Conset Conset Conset Conset Conset Conset Conset Conset Conset Conset Conset Conset Conset Conset Conset Conset Conset Conset Conset Conset Conset Conset Conset Conset Conset Conset Conset Conset Conset Conset Conset Conset Conset Conset Conset Conset Conset Conset Conset Conset Conset Conset Conset Conset Conset Conset Conset Conset Conset Conset Conset Conset Conset Conset Conset Conset Conset Conset Conset Conset Conset Conset Conset Conset Conset Conset Conset Conset Conset Conset Conset Conset Conset Conset Conset Conset Conset Conset Conset Conset Conset Conset Conset Conset Conset Conset Conset Conset Conset Conset Conset Conset Conset Conset Conset Conset Conset Conset Conset Conset Conset Conset Conset Conset Conset Conset Conset Conset Conset Conset Conset Conset Conset Conset Conset Conset Conset Conset Conset Conset Conset Conset
	RAMP ONE/ TERMINAL UN CW68 RAMP TWO/ TERMINAL DEUX	FINAL ASSEMBLY PLANT/	MSRP \$69,425.00 RER'S SUGGESTED RETAIL PRICE = MSRP 22 HAS BEEN DEVELOPED AS A CALDE. DEALERS MAY SELL AR HOT LINGER ANY OBLIGATION TO ACCEPT THIS AIL PRICE.	1FTFW1E81PKF65403		Scan code not operational at this time FOR PLANT USE ONLY
	METHOD OF TRANSPJ MODE DE TRANSPORT CONVOY	TEM #: B6-T001 O/T 2 PK092 N RE 2X 345 000	0851 10 09 23	Insist on Ford Protecti The anly extended service by Ford and honored at every Ford dealership in t See your Ford dealer for additional details, or visi FORD PROTECT for more information.	he US and Canada.	Personalize your vehicle with Ford Custom Arcessories. Genuine Ford Accessories are engineered for your vehicle and can be included under the Ford New Vehicle United Warranty. Certain conditions, limitations and exclusions apply. See your Dealer for details.

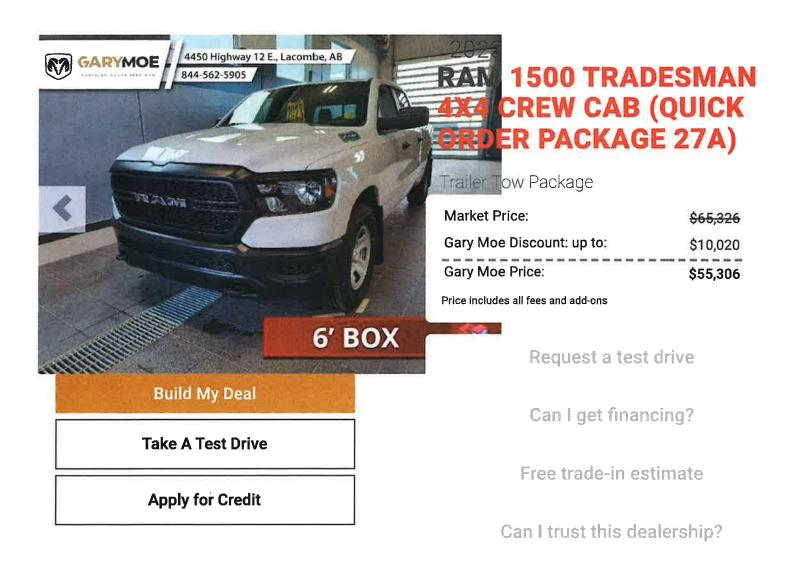
02/26/2024

2202310174815



Free trade-in estimate

Select your vehicle



Gary Moe Chrysler Dodge Jeep Ram

Vehicle Details 5.7L V8 HEMI MDS VVT eTorque Engine, Tradesman Level 1 Equipment Group, Trailer Tow Group!

Discover the inner beauty and rugged exterior of this stylish Ram 1500.

49 of 244 The name roots summaned luxury transcends traditional pickups without compromising its capability. Loaded with



a Ram 1500, as well as improved efficiency and exceptional capability, this truck has the grit to take on any task.

This bright white Crew Cab 4X4 pickup has a 8 speed automatic transmission and is powered by a 395HP 5.7L 8 Cylinder Engine.

Our 1500's trim level is Tradesman. This Ram 1500 Tradesman is ready for whatever you throw at it, with a great selection of standard features such as class II towing equipment including a hitch, wiring harness and trailer sway control, heavy-duty suspension, cargo box lighting, and a locking tailgate. Additional features include heated and power adjustable side mirrors, UCconnect 3, push button start, cruise control, air conditioning, vinyl floor lining, and rearview camera. This vehicle has been upgraded with the following features: 5.71 V8 Hemi Mds Vvt Etorque Engine Tradesman Level 1 Equipment Group, Trailer Tow Group.

View the original window sticker for this vehicle with this url

http://www.chrysler.com/hostd/windowsticker/getWindowStickerPdf.do?vin=1C6SRFNT4PN533638.

To apply right now for financing use this link : https://www.garymoedodge.com/get-approved/

5.49% financing for 96 months. Incentives expire 2024-02-29. See dealer for details.

WHY BUY YOUR NEXT VEHICLE FROM GARY MOE CHRYSLER DODGE JEEP RAM?

At Gary Moe Chrysler you will receive the most professional, transparent, customer-focused car buying experience possible. We ensure that the vehicles on our lot are amongst the most competitive prices in the market! That's why you can drive off our lot feeling confident that you got the best car at the best price. This is why we make it easy he with our no-pressure atmosphere and transparent, no-surprise pricing.

To make our cars even more affordable we provide low-rate, flexible financing from major banks. Our car loans are available for good credit and not-so-good credit.

Hours of Operation: Monday-Friday 8-6 & Saturday 9-5

AMVIC Licensed Dealer

Come by and check out our fleet of 50+ used cars and trucks and 180+ new cars and trucks for sale in Lacombe. or

Body Style:	Pickup	Fuel Type	:: Gasoline
Engine:	5.7L 8Cyl	Transmission	a: Automatic
Mileage:	20 km	Drivetrair	1: 4x4
Ext	3	Stock #	F234098
Interior concurr	LINCK	51 of 244 VIN	1C6SRFNT4PN533638



Options Specifications Warranties

.........

.....

* Every reasonable effort is made to ensure the accuracy of the information listed above. Vehicle pricing, incentives, options (inclue equipment), and technical specifications listed is for the 2023 RAM 1500 Tradesman 4x4 Crew Cab may not match the exact vehicle Please confirm with a sales representative the accuracy of this information.



DIAMOND C LPX 24' EQUIPMENT TRAILER

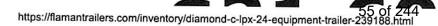








Text us!





SZ1,600,000

\$490 Monthly OAC (estimated)

Plus Applicable Taxes

Located at Southey, SK

Product #: TDI360724-23896

Product Description

Diamond C LPX 24' Equipment Trailer

Make: Diamond C Model: LPX307-24 Size: 82" x 22' (+ 2' BT)Colour: Black

GVWR - 307 Package (24K GVWR) Axles - 3 - 7,000 lb Super Lube Brakes - Electric Drum Suspension - 6-Leaf Slipper Springs Pull Type - Bumper Pull




Frame - Engineered Beam Frame Ramps - Extra Wide HD Flip-Knee, 24" x 60", Spring-Assisted Dove - 24" Diamond Plate Dove with Cleats Paint Type - DM Difference Maker Coating System Paint Color - Black Floor - 2" Treated Lumber Cross-Members - 3" I-Beam on 16" Centers Stake Pockets - 2" x 3/8" Rub Rail w/ Stake Pockets Coupler - 2-5/16" - 25,000 lb Demco EZ-Latch, Flat-Mount Jack - 12,000 lb Drop-Leg Jack Winch - No Winch Storage - HD V-Tongue Lid Fenders - 14 ga Teardrop, Diamond Plate, Bolt-on Lights - All LED Lights

Tie Downs - 4 - 5/8" D-Rings Wiring - Sealed Wiring Harness Tire Size - 235/80R16 14 Ply Radial Wheel Color - Black Spare Mount - Spare Mount (curb side)

Delivery options are available, ask your salesperson for



DIAMOND C HYDRAULICALLY DAMPENED TILT EQUIPMENT TRAILER



https://flamantrailers.com/inventory/diamond-c-hydraulically-dampened-tilt-equipment-trailer-236666.html





\$520 Monthly OAC (estimated)

Plus Applicable Taxes

Located at Southey, SK

Product #: TDI3615202-20276

Product Description

Diamond C Hydraulically Dampened Tilt Equipment Trailer

Make: Diamond C Model: HDT208-20 Colour: Metallic Silver

Frame Size: L20x82 Axle: 2 - 8k Electric Drop Oil Bath Suspension: 8k Torsion Axles

https://flamantrailers.com/inventory/diamond-c-hydraulically-dampened-tilt-equipment-trailer-236666.html



Cross Members: 3" I-Beam on 16" Centers Frame: Engineered Beam Tilt Bed: Full Bed Tilt Tilt: Hydraulically Dampened (Gravity) Fender: 14ga Teardrop, Diamond Plate, Bolt-On Coupler: 2-5/16", 21k Demco EZ-Latch (Adj Channel) Tongue: Integral w/Frame (I-Beam) Storage: HD V-Tongue Box w/Lid Jack: 12k Drop-Leg Jack Winch Mounting Plate: Floor Level (No Holes) Spare Mount: Passenger (Curb) Side Floor: 2" Treated Floor Standard Stake Pockets (6 Total) Tie Down: Standard 5/8" D-Rings (4 Total) Tires: ST215/75R17.5 Single, 16 Ply 865 Steel Black Spare: ST215/75R17.5 Single, 16 Ply 865 Steel Black Lights: All LED Decals: HDT

Delivery options are available, ask your salesperson for details.

Finance and lease options available.



DEMO 2023 DIAMOND C HDT210 22' TILT DECK TRAILER



Located at Edmonton S. (Nisku), AB

Text us!



Product Description

2023 DIAMOND C 20' HDT207 TILT DECK TRAILER

- · Color: Metallic Gray
- Frame Size: 22'(L) x 82"(W)
- Axles: (2)10,000lb Straight Axles
- Tires: (4) ST215/75R17.5 (16Ply)
- Suspension: 10K Torsion
- Electric Drum Brakes
- Jack: 12,000lb Drop-Leg
- Coupler: 21K Demco EZ-latch 2-5/16" Ball
- Frame: Engineered Beam
- Cross Members: 3" I-beam on 12" Centers
- Length: 22': 6' Stationary + 16' Tilt Bed
- Tilt: Hydraulic Dampened (Gravity)
- Deck Height: 24"
- Flooring: 2" Treated
- Storage: HD V-Tongue Box w/ Lid
- 3/8" Rub Rail w/ Stake Pockets
- (6) 5/8" D-rings
- · Fender: 3/16" Diamond Plate, Super Heavy Duty
- All LED Lights
- Safety Chains and Breakaway Kit
- GVWR: 20,000lbs
- Simple to use no ramps to lift. Just unlatch, tilt, load, lock, and go!

https://www.youtube.com/watch?v=VQFUXPyZIYQ

Delivery options are available, ask your salesperson for details. Finance and lease options available.

Specs

Condition:UsedMake:Diamond CModel:HDT210Year:2023Length:22 ftWeight:20000 lbs

https://flamantrailers.com/inventory/demo-2023-diamond-c-hdt210-22-tilt-deck-trailer.html



Hitch:

Sign up for our Newsletter

Email

Select Province

>



TILT TRAILERS TECHNICAL SPECIFICATIONS UBT822

UBT822 TANDEM TILT				
		PERFORMANCE		PREMIU
RELIABILITY - RATED CAPACITY				Lateono.
GVWR (lb)		16,000		
Rated Payload (lb)		12,400		12,700
Tongue Weight (lb)			2000	12,700
Suspension			Torsion - Bolt Or	0
Axle Rating (lb)		2×7000		
Maximum Weight on Fixed Deck (lb)			2000	
DURABILITY - STRUCTURE				a da sala
HSS Mainframe Size (in)			8	
Decking Material			Premium Fir	
Surface Finish	Pc	lyurethane Primer & Paint w/Rockguard		Polyurethane P
DIMENSIONS			1 a 1 a 1	& Paint w/Rock
Total Length (ft)			27.7	
Fixed Deck Length (ft)			6	
Tilt Deck Length (ft)			16	
Deck Width (in) – inside fender to fender		81.5		
Deck Height (in)			25	
INCLUDED EQUIPMENT				
Pull Type			Bumper	
Jackleg Wind Type - top or side			Side	
Jackleg Speeds			Single	
Jackleg Lift Capacity (lb)			10,000	
Hydraulic Cushion Cylinder			•	
Steel Tread Plate Fenders – bolt on			•	
Black Steel Wheels			•	
Wheel Size		16" Rim - 8 Stud - 6.5" Circle		
Tire Size		ST235/80R16 LRE		
Premium Radial 10 ply Tires – speed rated to 120 kph		•		
Premium Radial 16 ply Tires – speed rated to 120 kph				
Aluminum Spoke Wheels			0	
EASY TO OPERATE - SAFETY & CONVENIENCE FEATURES		and the second second		
Dual Chains c/w hook latches - 36"			•	
4 x 4" D-Rings			•	
Premium Protected Wiring			•	
Breakaway Switch – includes LED test lights, battery & charger			•	
Integral Footholds			•	
Lode N Lok Deck			•	
Tier 1 LED Lighting System			•	
Forward Self-Adjusting Brakes			٠	
E-Z Lube Oil Bath Axle Bearings				
E-Z Lube Grease Axle Bearings	73 of 244	•		



COMING SOON 2024 DIAMOND C HDT307 22' TILT DECK









Text us!

```
$23,055.00 Save $2,056.00
```

https://flamantrailers.com/inventory/coming-soon-2024-diamond-c-hdt307-22-tilf-deck.html



Coming Soon 2024 Diamond C HDT307 22' Tilt Deck - Trailer Inventory



Estimated Arrival Price

\$475 Monthly OAC (estimated)

Plus Applicable Taxes

Located at Edmonton S. (Nisku), AB

Product #: DCT-22258

Product Description

** COMING SOON ** 2024 DIAMOND C 22' HDT307 TRI-AXLE EQUIPMENT TRAILER

- Color: Black
- Axles: (3) 7000lb Drop Axle
- Suspension: Torsion
- Tires: ST235/80R16 Radial



- Electric Drum Brakes
- Frame: Engineered Beam
- Cross-members: 3" I-beam on 16" Centers
- 82" Deck Width
- Decking: 2" Treated Lumber
- Length: 6' Stationary + 16' Tilt
- (6) 5/8" D-Rings
- 2" x 3/8" Rub Rail w/ Stake Pockets
- Tilt: Hydraulically Dampened (Gravity)
- Storage: HD V-tongue Box w/ Lid
- Fender: 14 GA Teardrop, Diamond Plate, Weld-on
- All LED Lights
- Jack: 12,000lb Drop-Leg
- Coupler: 2-5/16" 25K Demco EZ-latch Flat Mount
- Safety Chains and Breakaway Kit
- GVWR: 24,000lb

Delivery options are available, ask your salesperson for details. Finance and lease options available.

Specs



2/14/24, 2:06 PM

	eening eeen
Model:	HDT307
Year:	2024
Length:	22 ft
Weight:	24000 lbs
Axle Class:	(3) 7000 lb
Tilting Deck:	Yes
Hitch:	Bumperpull
Serial No:	R

Sign up for our Newsletter

Email

Select Province

>



TOWN OF RIMBEY DEBT MANAGEMENT - 2024

Debentures	Budget 2023	Budget 2024	Plan 2025	Plan 2026	Plan 2027
Tax Supported Debentures					
Principal	162,454	136,356	112,322	28,993	29,662
Interest	27,320	19,520	15,409	12,551	11,881
Total Tax Supported	189,773	155,876	127,731	41,543	41,543
Utility Supported Debentures					
Principal	169,250	126,939	132,207	0	0
Interest	16,841	10,755	5,487	0	0
Total Utility Supported	186,091	137,694	137,694	0	0
Total Debenture Payments	375,864	293,570	265,425	41,543	41,543

DEBT LOAD

	Budget 2023	Budget 2024	Plan 2025	Plan 2026	Plan 2027
Current Debt	1,389,388	1,061,433	798,138	553,609	524,616
Current Debt Servicing	375,864	293,570	265,425	41,543	41,543

DEBT LIMITS					
	Budget 2023	Budget 2024	Plan 2025	Plan 2026	Plan 2027
Debt Limit per Financial Statements	7,993,125	8,548,308	8,548,308	8,548,308	8,548,308
% Used	17.38%	12.42%	9.34%	6.48%	6.14%
Debt Servicing Limit	1,332,188	1,424,718	1,424,718	1,424,718	1,424,718
% Used	28.21%	20.61%	18.63%	2.92%	2.92%

Debt limit is calculated at 1.50 times revenue. This limit is the total debt allowed to be carried by the Municipality

Debt servicing limit is calculated at .25 times revenue. This is the total allowable annual debt payments.

Municipal Affairs must approve any debt over these limits.

Debt Retirement:

2023 - Lagoon

2024 - Paving

2025 - Baytex Aquatic Center

2025 - Reservoir

2022 Debt increase from Evergreen Estates paving debenture.



4938-50th Ave P.O. Box 350 Rimbey, Alberta TOC 2J0 Tel: 403.843.2113



2024 OPERATING BUDGET

85 of 244



2023 Residential Property Tax Rates Comparison Similar Sized Communities

	Population	Municipal tax rate
Town of Crossfield	3,674	5.7267
Town of Fort Macleod	3,111	5.8090
Town of Magrath	2,590	7.1690
Town of Coalhurst	3,176	7.4952
Town of Sundre	2544	7.6011
Town of Rimbey	2,625	7.8983
Town of Sexsmith	2857	8.0393
Town of Nanton	2221	8.4880
Town of Athabasca	2815	8.9447
Town of Grimshaw	2646	9.0697
Town of Tofield	1,942	9.5053
Town of Beaverlodge	2506	9.5249
Town of Redwater	2160	9.9392
Town of Calmar	2484	9.9875
Town of Bow Island	2026	10.0717
Town of High Prairie	2386	10.3016
Town of Hanna	2658	11.0113

Rimbey has the sixth lowest residential tax rate among nineteen similar sized communities

2023 Non Residential Property Tax Rates Comparison Similar Sized Communities

	Population	Municipal Tax Rate
Town of Crossfield	3,674	5.7267
Town of Coalhurst	3,176	9.6840
Town of Rimbey	2,625	10.0249
Town of Redwater	2,160	11.1014
Town of Sundre	2,544	11.2166
Town of Fort Macleod	3,111	11.2610
Town of Nanton	2,221	11.5145
Town of Magrath	2,590	11.5650
Town of Calmar	2,484	12.3865
Town of Grimshaw	2,646	12.4019
Town of Bow Island	2,026	12.9253
Town of Hanna	2,658	13.6894
Town of High Prairie	2,380	15.5756
Town of Sexsmith	2,857	17.4716
Town of Athabasca	2,815	17.7022
Town of Beaverlodge	2,506	18.0830
Town of Tofield	1,942	18.5177

Rimbey has the third lowest non-residential tax rate among nineteen similar sized communities



2023 Residential Property Tax Rates Comparison Surrounding Communities

	Population	Municipal tax rate
Town of Sylvan Lake	16,802	6.2962
Town of Innisfail	7,672	7.0106
Town of Drayton Valley	6,802	7.2113
Town of Sundre	2,544	7.6011
Town of Rimbey	2,625	7.8982
Town of Blackfalds	11,962	7.9568
Town of Penhold	3,928	8.1000
Town of Millet	1,843	8.1585
Town of Ponoka	10,372	8.3482
Town of Rocky Mt House	6,603	8.7407
Town of Eckville	1,158	9.5590
Town of Bashaw	778	9.6983
Town of Bentley	1,037	10.0741
Village of Warburg	768	11.1300
Village of Elnora	291	12.1184
Town of Thorsby	972	12.8560
Village of Caroline	464	13.7478

2023 Non Residential Property Tax Rates Comparison Surrounding Communities

	: -	
	Population	Municipal Tax Rate
Town of Innisfail	6,802	8.6504
Town of Rimbey	2,625	10.0249
Town of Ponoka	11,962	10.8952
Town of Sylvan Lake	16,802	11.1478
Town of Blackfalds	3,928	10.5646
Town of Bashaw	778	10.9951
Town of Sundre	2,544	11.2166
Town of Penhold	1,843	11.3000
Village of Elnora	972	12.1184
Town of Drayton Valley	7,672	14.8295
Town of Rocky Mt House	6,765	13.4407
Town of Bentley	1,037	13.6839
Town of Eckville	1,158	14.5350
Town of Millet	10,372	13.8161
Village of Caroline	464	15.6899
Village of Warburg	768	18.9700
Town of Thorsby	291	25.7350

Rimbey has the fifth lowest residential tax rate of sixteen surrounding communities

Rimbey has the second lowest non-residential tax rate of sixteen surrounding communities



Town of Rimbey 2024 Operating Budget and Three Year Plan

Net Budget by Object	2023 Budget	2024 Budget	2025 Plan	2026 Plan	2027 Plan
Revenue					
User Fees and Sale of Goods	1,493,052	1,572,911	1,588,968	1,568,577	1,570,592
Government Transfers	1,253,314	1,243,198	1,243,198	1,203,207	1,203,207
Rentals	108,169	106,866	107,576	131,302	132,041
Licences and Fines	36,100	36,460	37,107	37,767	38,441
Frontage	75,068	75,068	70,859	70,859	70,859
Penalties	34,000	35,000	34,000	34,000	34,000
Interest	75,000	100,000	100,000	100,000	100,000
Franchise	652,449	685,539	688,061	690,609	693,182
Ponoka County	378,689	388,535	396,306	404,232	412,316
Naming rights	50,000	50,000	50,000	50,000	50,000
Total revenue	4,155,841	4,293,577	4,316,076	4,290,553	4,304,639
Expenses					
Salaries and Benefits	2,190,498	2,274,934	2,326,660	2,376,536	2,427,592
Council Salaries and Benefits	161,856	166,300	169,266	172,291	175,377
Contracted Services	667,982	754,368	768,800	779,249	789,121
Goods and Utilities	1,859,016	2,021,668	1,965,442	2,000,393	2,044,639
Annual equipment replacement	189,863	254,138	258,253	262,466	266,780
Local Requisitions	464,148	475,321	475,803	476,295	476,796
Provincial requisitions	953,962	937,988	937,988	937,988	937,988
Interest and debt repayments	375,377	309,271	281,439	57,878	58,205
Other (Election)			15,000		
Subtotal	6,862,701	7,193,988	7,198,652	7,063,096	7,176,498
Transfords Deserves					
Transfer to Reserves	6,600				
Transfer to (from) Reserves	(25.25-)				
(Development Tax Incentive)	(26,285)				-
	(19,685)	0	0	0	0
Total expenses	6,843,016	7,193,988	7,198,652	7,063,096	7,176,498

Total Budget Requirement	2,687,176	2,900,412	2,882,575	2,772,543	2,871,859
Tax levies	2,643,661	2,844,253	2,872,855	2,901,743	2,930,920
Net Budget Requirement	43,515	56,159	9,720	(129,200)	(59,061)

1.97%

Additional requests:	Requested	Approved
Rimbey Hist Soc(Museum)	5,000	
Boys and Girls Club	5,000	
Red Deer Watershed	1,284	
ARC	1,284	
	12,568	0

Also not recorded anywhere in budget Potential Costs for Dog Park 50000 (Capital)



	2023 Budget	2024 Budget	2025 Plan	2026 Plan	2027 Plan
Revenues					
Municipal property taxes	2,658,332	2,860,205	2,888,807	2,917,695	2,946,872
School requisition	924,492	907,388	907,388	907 <i>,</i> 388	907,388
Rimoka requisition	32,181	30,600	30,600	30,600	30,600
Designated Property	540	540	540	540	540
Other	871,532	929,341	926,654	929,202	931,775
Subtotal Revenues	4,487,077	4,728,074	4,753,989	4,785,425	4,817,175
Expenditures					
Subtotal Expenditures	0	0	0	0	0
Net Operating Costs	4,487,077	4,728,074	4,753,989	4,785,425	4,817,175

GENERAL MUNICIPAL

Highlights

Other Revenue includes franchise fees from Atco and Fortis, penalties on taxes, interest and MSI operating grant



	2023 Budget	2024 Budget	2025 Plan	2026 Plan	2027 Plan
Revenues					
Goods and services	24,510	25,400	25,828	26,265	26,710
Sale of assets					
Subtotal Revenues	24,510	25,400	25,828	26,265	26,710
		,	,	,	,
Expenditures					
Salaries and Benefits	369,360	400,202	410,866	418,683	426,657
Contracted Services	35,500	36,210	36,934	37,673	38,426
Goods and Utilities	457,124	485,943	483,115	494,562	506,292
Annual replacement program	36,373	37,282	38,214	39,169	40,149
Interest and debt repayments	86,417	69,690	41,543	41,544	41,544
Subtotal Expenditures	984,774	1,029,327	1,010,672	1,031,632	1,053,068
Net Operating Costs	(960,264)	(1,003,927)	(984,844)	(1,005,367)	(1,026,358)

PUBLIC WORKS - ROADS

Highlights

All snow removal is done internally by Public Works. An operating reserve has been set up in case outside contractors are needed in the event of a large snowfall or if for any reason snow removal cannot be done internally. If the reserve funds are needed in any year, they will be replaced the the following year from the operating budget.



PUBLIC WORKS - STORM SEWER

	2023 Budget	2024 Budget	2025 Plan	2026 Plan	2027 Plan
Expenditures					
Salaries and benefits	8,051	8,620	8,789	8,962	9,138
Goods and Utilities	11,200	14,180	14,464	14,753	15,048
Total Expenditures	19,251	22,800	23,253	23,715	24,186



	2023 Budget	2024 Budget	2025 Plan	2026 Plan	2027 Plan
Revenues					
Water Services	554,500	554,600	554,702	554,806	554,912
Subtotal Revenues	554,500	554,600	554,702	554,806	554,912
Expenditures					
Salaries and benefits	157,288	176,747	180,282	183,888	187,565
Contracted services	13,000	13,260	13,525	13,796	14,072
Goods and utilities	229,400	234,100	238,383	243,878	249,505
Interest and debt repayments	139,304	137,694	137,694	0	0
Subtotal Expenditures	538,992	561,801	569,884	441,561	451,142
Net Operating Costs	15,508	(7,201)	(15,182)	113,245	103,770

PUBLIC WORKS - WATER

Highlights

Goods and Services includes a contingency fund of \$40,000 for water main breaks and other potential repairs



	2023 Budget	2024 Plan	2025 Plan	2026 Plan	2027 Plan
Revenues					
Sewer services	347,500	349,500	349,500	349,500	349,500
Subtotal Revenues	347,500	349,500	349,500	349,500	349,500
Expenditures					
Salaries and benefits	116,010	121,703	124,137	126,620	129,152
Contracted services	55,000	56,100	57,222	58 <i>,</i> 366	59,534
Goods and utilities	163,700	214,422	176,664	181,465	186,399
Transfer to reserves	50,000	50,000	50,000	50,000	50,000
Interest and debt repayment	48,469	0	0	0	0
Subtotal Expenditures	433,179	442,225	408,024	416,451	425,085
Net Operating Costs	(85,679)	(92,725)	(58,524)	(66,951)	(75,585)

PUBLIC WORKS - WASTEWATER



	2023 Budget	2024 Budget	2025 Plan	2026 Plan	2027 Plan
Revenues	Lozo Budget	2024 Budget	2020 1 1011	202011011	2027 1 1011
Garbage services	213,215	210,215	210,215	210,215	210,215
Other					-
Subtotal Revenues	213,215	210,215	210,215	210,215	210,215
Expenditures					
Salaries and benefits	23,835	25,705	26,189	26,683	27,187
Contracted services	77,220	45,450	41,100	41,100	41,100
Goods and utilities	18,600	18,708	18,819	18,934	19,052
Subtotal Expenditures	119,655	89,863	86,108	86,717	87,338
Net Operating Costs	93,560	120,352	124,107	123,498	122,877

GARBAGE SERVICES



	2023 Budget	2024 Plan	2025 Plan	2026 Plan	2027 Plan
Revenues	Lozo Buuget	202411011	2020 1 1011	202011011	2027 1 1011
Recycle services	38,537	40,068	40,099	40,131	40,164
Subtotal Revenues	38,537	40,068	40,099	40,131	40,164
Expenditures Salaries and benefits Contracted services Goods and utilities	16,243 92,800 15,235	17,596 84,000 17,451	-	18,307 88,613 17,853	18,673 91,093 18,060
Subtotal Expenditures		119,047	121,848	17,855	127,827
Net Operating Costs	(85,741)	(78,980)	(81,749)	(84,642)	(87,663)

RECYCLE PICK UP AND TRANSFER STATION



	2023 Budget	2024 Budget	2025 Plan	2026 Plan	2027 Plan
Revenues					
Compost Services	3,100	60,700	69,200	69,200	69,200
Other					
Subtotal Revenues	3,100	60,700	69,200	69,200	69,200
Expenditures					
Salaries and benefits	9,041	9,710	9,904	10,102	10,304
Contracted services	1,000	61,520	70,040	70,061	70,082
Goods and utilities	6,500	6,690	6,824	6,960	7,099
Subtotal Expenditures	16,541	77,920	86,768	87,124	87,486
Net Operating Costs	(13,441)	(17,220)	(17,568)	(17,924)	(18,286)

YARD WASTE/ORGANICS



CEMETERY

	2023 Budget	2024 Budget	2025 Plan	2026 Plan	2027 Plan
Revenues	<u></u>	0			
Cemetery services	16,625	18,427	18,429	18,431	17,933
Other					
Subtotal Revenues	16,625	18,427	18,429	18,431	17,933
Expenditures					
Salaries and benefits	44,911	47,745	48,700	49,674	50,667
Contracted services					
Goods and utilities	7,000	7,140	7,283	7,428	7,577
Subtotal Expenditures	51,911	54,885	55,983	57,102	58,244
Net Operating Costs	(35,286)	(36,458)	(37,554)	(38,671)	(40,311)

2024 Budget revenue based on 2023 actual revenue



RV Park

	2023 Budget	2024 Budget	2025 Plan	2026 Plan	2027 Plan
Revenues					
Subtotal Revenues	0	0	0	0	0
Expenditures					
Salaries and benefits	350	350	350	350	350
Contracted services					
Goods and utilities	1,250	1,270	1,290	1,311	1,332
Subtotal Expenditures	1,600	1,620	1,640	1,661	1,682
Net Operating Costs	(1,600)	(1,620)	(1,640)	(1,661)	(1,682)

Highlights

Salaries includes flushing the water lines in the spring

Goods and Utilities includes insurance on the building



	2023 Budget	2024 Budget	2025 Plan	2026 Plan	2027 Plan
Revenues					
Goods and services	0	0	0	0	0
Ponoka County recreation funding	420,766	431,705	440,339	449,146	458,129
Subtotal Revenues	420,766	431,705	440,339	449,146	458,129
Expenditures					
Salaries and benefits	40,565	42,325	43,172	44,035	44,916
Goods and utilities	21,205	24,326	25,081	25 <i>,</i> 393	23,411
Transfer to reserves	42,077	43,170	44,033	44,914	45,812
Subtotal Expenditures	103,847	109,821	112,286	114,342	114,139
Net Operating Costs	316,919	321,884	328,053	334,804	343,990

RECREATION



POOL

	2023 Budget	2024 Budget	2025 Plan	2026 Plan	2027 Plan
Revenues					
Goods and services	86,250	91,300	91,300	91,300	91,300
Subtotal Revenues	86,250	91,300	91,300	91,300	91,300
Expenditures					
Salaries and benefits	148,265	157,647	160,800	164,016	167,296
Goods and utilities	110,700	106,486	108,921	111,413	113,965
Annual replacement program	20,778	30,923	30,923	30,923	30,923
Interest and debt repayment	86,187	86,187	86,188	0	0
Subtotal Expenditures	365,931	381,243	386,832	306,352	312,185
Net Operating Costs	(279,681)	(289,943)	(295,532)	(215,052)	(220,885)

Revenue includes Baytex naming rights.



PARKS

	2023 Budget	2024 Budget	2025 Plan	2026 Plan	2027 Plan
Revenues					
Goods and services					
Subtotal Revenues	0	0	0	0	0
Expenditures					
Salaries and benefits	97,473	102,273	104,318	106,405	108,533
Goods and utilities	35,520	31,062	31,525	31,998	32,480
Annual replacement program	6,461	6,623	6,788	6,958	7,132
Subtotal Expenditures	139,455	139,958	142,632	145,361	148,145
Not Operating Costs	(120.455)	(120.059)	(142,622)	(145.261)	(140.145)
Net Operating Costs	(139,455)	(139,958)	(142,632)	(145,361)	(148,145)



	2023 Budget	2024 Budget	2025 Plan	2026 Plan	2027 Plan
Revenues	Lozo Budget	2024 Budget	2020 1 1011	202011411	2027 1 1011
Goods and services	32,600	33,534	34,205	34,889	35,587
Other					ŕ
Subtotal Revenues	32,600	33,534	34,205	34,889	35,587
Expenditures					
Salaries and benefits	22,335	24,211	24,695	25,189	25,693
Goods and utilities	22,075	22,594	23,125	23,669	24,226
Annual replacement program	1,656	1,697	1,740	1,783	1,828
Subtotal Expenditures	46,066	48,502	49,560	50,641	51,747
Net Operating Costs	(13,466)	(14,968)	(15,355)	(15,752)	(16,160)

FITNESS CENTRE



ARENA

	2023 Budget	2024 Budget	2025 Plan	2026 Plan	2027 Plan
Revenues					
Goods and services	115,250	119,000	119,000	119,000	119,000
Subtotal Revenues	115,250	119,000	119,000	119,000	119,000
Expenditures					
Salaries and benefits	152,869	161,865	165,102	168,404	171,772
Goods and utilities	167,020	170,100	174,536	179,091	183,769
Annual replacement program	33,116	33,944	34,792	35,662	36,554
Subtotal Expenditures	353,005	365,909	374,430	383,158	392,095
Net Operating Costs	(237,755)	(246,909)	(255,430)	(264,158)	(273,095)



PROGRAMS

	2023 Budget	2024 Budget	2025 Plan	2026 Plan	2027 Plan
Revenues					
Goods and services	3,400	5,714	5,778	5,844	5,911
Subtotal Revenues	3,400	5,714	5,778	5,844	5,911
Expenditures					
Salaries and benefits	27,913	29,869	30,466	31,076	31,697
Goods and utilities	14,350	19,637	20,030	20,430	20,839
Subtotal Expenditures	42,263	49,506	50,496	51,506	52,536
Net Operating Costs	(38,863)	(43,792)	(44,718)	(45,662)	(46,625



	2023 Budget	2024 Budget	2025 Plan	2026 Plan	2027 Plan
Revenues					
Goods and services	39,500	37,500	37,500	37,500	37,500
Keyera Sponsorship	25,000	25,000	25,000	25,000	25,000
Subtotal Revenues	64,500	62,500	62,500	62,500	62,500
Expenditures					
Salaries and benefits	183,476	197,192	201,136	205,159	209,262
Goods and utilities	125,700	130,962	134,051	137,217	140,460
Annual replacement program	10,769	11,038	11,314	11,597	11,887
Subtotal Expenditures	319,945	339,192	346,501	353,972	361,609
Net Operating Costs	(255,445)	(276,692)	(284,001)	(291,472)	(299,109)

COMMUNITY CENTRE



CURLING CLUB

	2023 Budget	2024 Budget	2025 Plan	2026 Plan	2027 Plan
Revenues					
Rent	823	848	874	900	927
Subtotal Revenues	823	848	874	900	927
Expenditures Building maintenance and utilities	32,000	33,060	33,721	34,396	35,084
Subtotal Expenditures	32,000	33,060	33,721	34,396	35,084
Net Operating Costs	(31,177)	(32,212)	(32,848)	(33,496)	(34,157)

Increase due to increase in gas and power



RCMP

	2023 Budget	2024 Budget	2025 Plan	2026 Plan	2027 Plan
Revenues					
Building rental	37,760	37,760	37,760	37,760	37,760
Recovered expenses					
Recovered payroll - Ponoka County	28,186	28,750	29,325	29,911	30,509
Subtotal Revenues	65,946	66,510	67,085	67,671	68,269
Expenditures					
Salaries and Benefits	70,166	73,928	75,407	76,915	78,453
Contracted Services	101,152	158,078	158,078	158,078	158,078
Goods and Utilities	27,950	29,678	30,404	31,148	31,912
Subtotal Expenditures	199,268	261,684	263,889	266,141	268,443
Net Operating Costs	(133,322)	(195,174)	(196,804)	(198,470)	(200,173)

Highlights:

Revenues

Recovered expenses are any normal repairs and maintenance expenses that exceed the rent received on the building

Expenditures

Contracted services are new policing costs mandated by the Provincial Government



	2023 Budget	2024 Budget	2025 Plan	2026 Plan	2027 Plan
Revenues					
Licences	4,100	4,100	4,100	4,100	4,100
Other					
Subtotal Revenues	4,100	4,100	4,100	4,100	4,100
Expenditures					
Contracted Services	27,000	31,250	32,813	34,453	36,176
Goods		1,100	0	1,144	1,191
Subtotal Expenditures	27,000	32,350	32,813	35,597	37,367
Net Operating Costs	(22,900)	(28,250)	(28,713)	(31,497)	(33,267)

Contracted Services:

Increase expected due to passing of the Responsible Pet Ownership Bylaw which includes cats. Service Agreement Letter indicated increase in fees for 2024.



	2023 Budget	2024 Budget	2025 Plan	2026 Plan	2027 Plan
Revenues					
Fines	8,000	14,000	14,280	14,566	14,857
Contract	20,000	10,000	15,000	15,000	15,300
Other	0	0	0	0	0
Subtotal Revenues	28,000	24,000	29,280	29,566	30,157
Expenditures					
Salaries and Benefits	128,027	112,399	118,019	123,920	130,116
Goods and Utilities	19,510	29,220	30,064	30,945	31,866
Annual contribution to reserves	5,384	5,519	5,657	5,798	5,943
Interest & debt					
Subtotal Expenditures	152,921	147,138	153,740	160,663	167,925
Net Operating Costs	(124,921)	(123,138)	(124,460)	(131,098)	(137,768)

COMMUNITY POLICING

Highlights:

Ponoka County hired someone for the contract work that we had been doing.



EMERGENCY MANAGEMENT

	2023 B	udget	2024 Budget	2025 Plan	2026 Plan	2027 Plan
Expenditures Goods and services		4,000	4,060	4,121	4,184	4,247
Tota	l Expenditures	4,000	4,060	4,121	4,184	4,247

Highlights

Goods and Services:

Emergency Management Conference, ICS Training and hosting a table top event or training



COUNCIL

	2023 Budget	2024 Budget	2025 Plan	2026 Plan	2027 Plan
Expenditures					
Salaries & benefits	43,669	47,149	48,328	49,536	50,774
Council salaries & benefits	161,856	166,300	169,266	172,291	175,377
Contracted services	1,500	1,800	1,836	1,873	1,910
Goods	34,510	35,176	35,856	36,549	37,256
Total Expenditures	241,535	250,425	255,285	260,249	265,317



	2022 Dudeet	2024 Dudget	2025 Diam	2020 Diam	2027 Diam
_	2023 Budget	2024 Budget	2025 Plan	2026 Plan	2027 Plan
Revenues					
Goods and services	44,805	38,616	39,399	40,176	40,990
Subtotal Revenues	44,805	38,616	39,399	40,176	40,990
Expenditures					
Salaries & benefits	509,593	494,429	504,318	514,404	524,692
Contracted services	147,055	148,096	150,526	152,851	154,316
Goods and utilities	118,255	127,670	129,093	131,632	134,224
Annual Contribution to Reserves	33,115	33,943	34,791	35,661	36,552
Subtotal Expenditures	808,017	804,137	818,727	834,548	849,785
Net Operating Costs	(763,212)	(765,521)	(779,328)	(794,371)	(808,795)

ADMINISTRATION



	2023 Budget	2024 Budget	2025 Plan	2026 Plan	2027 Plan
Expenditures					
Contracted Services	25,000	25,000	25,000	25,000	25,000
Goods and Utilities	83,904	106,448	104,313	106,215	108,156
Interest and Debt Repayments	15,000	15,700	16,014	16,334	16,661
Other (Election)	0	0	15,000	0	0
Total Expenditures	123,904	147,148	160,327	147,550	149,817



	2023 Budget	2024 Budget	2025 Plan	2026 Plan	2027 Plan
Revenues					
Permits	29,260	29,845	30,442	31,051	31,672
Other					
Subtotal Revenues	29,260	29,845	30,442	31,051	31,672
Expenditures					
Salaries and benefits	10,829	11,772	12,007	12,248	12,493
Contracted services	91,505	93,349	95,216	97,120	99,063
Goods and utilities	8,900	10,938	11,157	11,380	11,607
Subtotal Expenditures	111,234	116,059	118,380	120,748	123,163
Net Operating Costs	(81,974)	(86,214)	(87,938)	(89,697)	(91,491)

DEVELOPMENT



	2023 Budget	2024 Budget	2025 Plan	2026 Plan	2027 Plan
Revenues					
Business Licences	18,000	18,360	18,727	19,102	19,484
Other	6,000	6,000	6,000	6,000	6,000
Subtotal Revenues	24,000	24,360	24,727	25,102	25,484
Expenditures					
Salaries and benefits	11,229	11,497	11,727	11,961	12,201
Contracted services	250	255	260	265	271
Goods and utilities	40,575	53,681	25,127	15,711	15,854
Subtotal Expenditures	52,054	65,433	37,114	27,937	28,325
Net Operating Costs	(28,054)	(41,073)	(12,387)	(2,836)	(2,842)

ECONOMIC DEVELOPMENT

Highlights

Salaries and benefits: Beatty House staff Corresponding grant revenue has been included in "Other" revenue.

Contracted services includes Web Hosting costs

Goods and Utilities includes tax incentives	:				
Early payment 2% discounts	4,200	4,200	4,200	4,200	4,200
GLDC		12,742	9,557		
Rimbey Travel Center Policy 6601					
Rimbey Travel Center Policy 6602					
Rimbey Travel Center Bylaw 974/21 Tax	26,285	25,505			
	30,485	42,447	13,757	4,200	4,200





Box 675 Rimbey, AB T0C2J0 Oct. 5, 2023

Town of Rimbey Rimbey, AB T0C2J0

Dear Rimbey Town Council:

The recent Town of Rimbey newsletter indicated that you would like to receive any requests for grants for 2024 prior to December 31, 2023.

We are writing to request that the Beatty House be again considered in your budgeting for the upcoming year. We have been very grateful for the grant amount of \$4000 in past years. This amount has been very helpful towards the ongoing expenses, and this past summer we had a number of large expenditures: painting the House and shed, erecting a new sign, stone work, and our summer student.

The Beatty House continues to be maintained by a group of dedicated volunteers.

We thank Council for your ongoing support. We appreciate Jamie's participation with the Board. Should you require anything further, please advise.

With appreciation,

Banderson

Jackie Anderson, Treasurer Beatty Heritage House Society



Beatty Heritage House Society Balance Sheet Prev Year Comparison

As of December 31, 2023

	Dec 31, 23	Dec 31, 22
ASSETS Current Assets Chequing/Savings		
Servus Chequing	2,688.36	4,471.30
Servus Common Share Servus High Interest Savin Servus Rewards #1	1.55 20,155.42 0.62	1.47 23,739.32 0.62
Total Chequing/Savings	22,845.95	28,212.71
Accounts Receivable Accounts Receivable	471.31	21.31
Total Accounts Receivable	471.31	21.31
Total Current Assets	23,317.26	28,234.02
Fixed Assets Beatty House and Property Building Improvements Equipment	65,000.00 53,275.00 943.49	65,000.00 53,275.00 605.49
Total Fixed Assets	119,218.49	118,880.49
TOTAL ASSETS	142,535.75	147,114.51
LIABILITIES & EQUITY Liabilities Current Liabilities Other Current Liabilities GST/HST Payable	-0.79	11.73
Total Other Current Liabili	-0.79	11.73
Total Current Liabilities	-0.79	11.73
Total Liabilities	-0.79	11.73
Equity		
Opening Bal Equity Retained Earnings Net Income	84,210.82 62,891.96 -4,566.24	84,210.82 64,411.32 -1,519.36
Total Equity	142,536.54	147,102.78



11:14 AM	Beatty Heritage House Society	
02/05/24	Balance Sheet Prev Year Comparison	
Cash Basis	As of December 31, 2023	

	Dec 31, 23	Dec 31, 22
TOTAL LIABILITIES & EQUITY	142,535.75	147,114.51



Beatty Heritage House Society Profit & Loss Prev Year Comparison

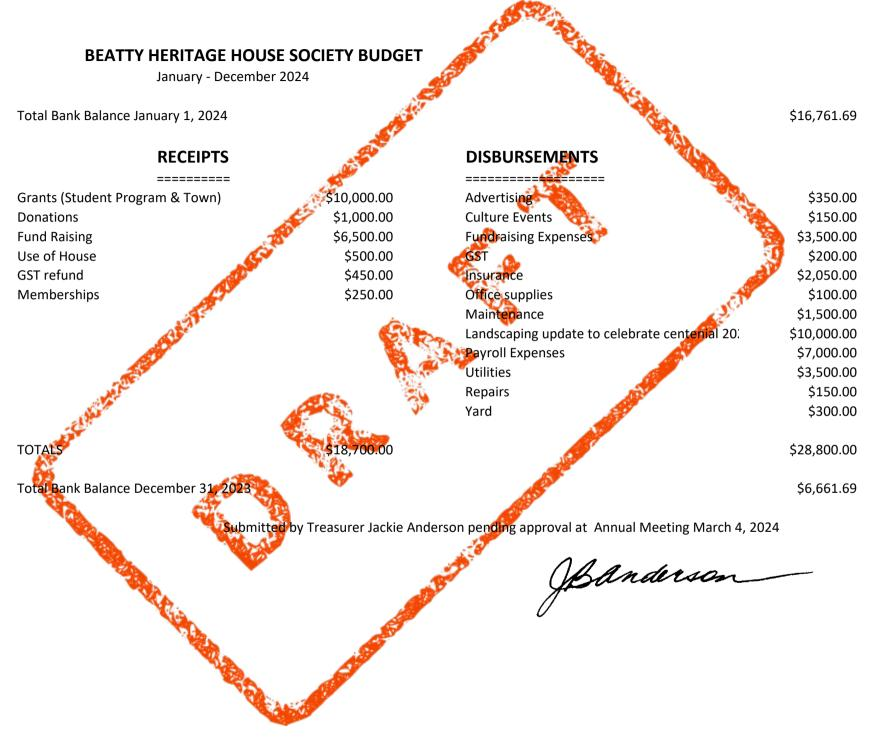
January through December 2023

	Jan - Dec 23	Jan - Dec 22
Income Donations	2,060.00	793.65
Fund Raising Income Grants Interest income Memberships Other Income	6,541.97 13,893.00 379.44 290.00 0.08	2,703.30 8,541.00 236.30 170.00 0.06
Use of House	555.00	485.00
Total Income	23,719.49	12,929.31
Expense Advertising Bank Charges Culture Events Fundraising Expenses Gifts GST/HST Expense Historic recording Insurance Maintenance	265.58 0.00 57.28 3,762.17 0.00 545.58 90.45 2,063.97 659.61	306.03 1.50 21.00 776.42 9.98 114.19 0.00 1,841.83 750.53
Miscellaneous	30.00	0.00
Office Supplies Payroll Expenses Projects	0.00 0.00	108.39 7,049.90
Painting Project Sign project Stone Repair Project	14,747.57 1,331.26 1,505.00	0.00 0.00 0.00
Total Projects	17,583.83	0.00
Temporary Utilities Natural Gas	0.00 1,789.39	0.00 1,852.18
Power Water	587.84 311.54	969.78 406.15
Total Utilities	2,688.77	3,228.11
Wages Yard	100.00 438.49	0.00 240.79



	Jan - Dec 23	Jan - Dec 22
Total Expense	28,285.73	14,448.67
Net Income	-4,566.24	-1,519.36








LIBRARY

	2023 Budget	2024 Budget	2025 Plan	2026 Plan	2027 Plan
Revenues	_				
Subtotal Revenues	0	0	0	0	0
Expenditures					
Goods and services	19,850	19,463	19,852	20,249	20,654
Parkland Regional Library requisition	23,256	24,098	24,580	25,072	25,573
Rimbey Library	109,354	110,045	110,045	110,045	110,045
Subtotal Expenditures	152,460	153,606	154,477	155,366	156,272
Net Operating Costs	(152,460)	(153,606)	(154,477)	(155,366)	(156,272)

Library Board requested an increase of \$691 for 2024 - 109354 + 691 = 110,045 - in budget





Rimbey Town Council Box 350 Rimbey, AB T0C 2J0

Dear Town Council Members;

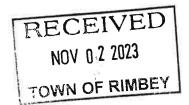
We understand that the cost of living increases the last few years as well as the decrease in provincial funding for municipalities makes it more difficult for you to meet all the funding requests of the community. As such we have strived to keep our requisition increase as low as possible. The Rimbey Municipal Library respectfully requests a \$690.50 increase in our requisition for a total of \$110,044.50.

If you would like me to come and speak to this matter I am more than willing to. Please contact me at 403-843-2841 or <u>rimbeylibrarian@prl.ab.ca</u>.

Sincerely,

lan let

Jean Keetch Library Manager Rimbey Municipal Library





Rimbey Municipal Library Budget 2024

	2021	2022	2023		
Expenditures					
Salaries	55,278	57,489 \$	62,089.00	\$ 64,573.00	
Wages - Part Time - Casual	94,681	98,468 \$	97,000.00	\$ 98,000.00	
Board fees - Library	3000	3000 \$	500.00	\$ 500.00	
Benefits - Pension	5090	5398 \$	5,150.00	\$ 5,456.00	
Benefits - Canada Pension	7180	8308 \$	8,713.00	\$ 7,998.00	
Benefits El	3377	3493 \$	3,520.00	\$ 3,177.00	
Benefits - Group Insurance	3660	3880 \$	4,570.00	\$ 7,319.00	
WCB	432	432 \$	494.00	\$ 500.00	
In Service Training - Library	100	100 \$	100.00	\$ 100.00	
Contracts - Library	5400	8200 \$		\$ 8,900.00	
Travel & Subsistance - Library	2500	2500 \$		\$ 2,500.00	
Volunteer & Staff Appreciation	1500	1500 \$		\$ 1,500.00	
Memberships	170	170 \$	150.00	\$ 150.00	
Conference	230	230 \$	230.00	\$ 300.00	
Postage	400	400 \$	400.00	\$ 400.00	
Advertising - Library	1200	1200 \$	500.00	\$ 250.00	
Audit	200	200 \$	200.00	\$ 200.00	
Purchased Repair/Maint	650	650 \$	250.00	\$ 250.00	
Equip. Repairs & Mtce	250	250 \$	250.00	\$ 250.00	
Licenses	230	230 \$		\$ 500.00	
Insurance	2100	2100 \$		\$	2022 actual numbers
Janitorial Supplies	250	250 \$		\$ 250.00	
Office Supplies	1500	1500 \$	1,000.00	\$ 1,000.00	
Subscriptions		\$		\$ 3,000.00	
Goods	5500	5500 \$		\$ 5,500.00	
Fundraising Expenses	10000	10000 \$	10,000.00	\$ 10,000.00	
Books	12000	12000 \$	11,000.00	\$ 11,000.00	
Periodicals	1300	1300 \$	1,300.00	\$ 1,300.00	
Program Expenses	13000	13000 \$	15,000.00	\$ 15,000.00	
Audio-Visual Materials	2700	2700 \$	2,700.00	\$ 2,700.00	
utilities and upkeep	8000	8000 \$	8,000.00	\$ 8,000.00	
Total General Expenditures	241878	252,448 \$	256,786.00	\$ 264,023.00	
	\$-\$	2			
		in	come	\$ 264,023.00	
			penses	\$ 264,023.00	
Operational Reserves		\$	30,000.00		



Rimbey Municipal Library Budget 2024

	2021	2022		2023	Ĺ	2024 note	es
Revenue							
Library Fines	2100	2100	\$	2,100.00	\$	2,100.00	
Program Revenue	2500	2500	\$	2,500.00	\$	2,500.00	
Other Service Revenue	1000	1000	\$	1,200.00	\$	1,200.00	
Fundraising Revenue	10000	10000	\$	10,000.00	\$	10,000.00	
Donations	6000	6000	\$	7,000.00	\$	7,000.00	
Book donations	1500	1500	\$	1,800.00	\$	1,800.00	
Arts Presenting Grant	2000	2000	\$	3,000.00	\$	3,000.00	
Conditional Provincial Grants	16650	16650	\$	16,650.00	\$	23,375.00	
Other Local Gov't Contributions	52,654	52654	\$	55,000.00	\$	55,690.50	
PRL Libraries Service Grant	25263	25263	\$	25,263.00	\$	28,313.00	
Trans. From Operating Res	10757	18827	\$	11,000.00	\$	11,000.00	
Town of Rimbey Appropriation	103454	105954	\$	109,354.00	\$	110,044.50	
Utilities & upkeep paid for by towr	8000	8000	\$	8,000.00	\$	8,000.00	
Total General Revenue	241878	252448	\$	252,867.00	\$	264,023.00	
			`				
			1				



HISTORICAL SOCIETY

	2023 Budget	2024 Budget	2025 Plan	2026 Plan	2027 Plan
Expenditures					
Insurance and utilities	37,800	49,509	43,102	44,223	45,376
Local requisition	40,000	40,000	40,000	40,000	40,000
Total Expenditures	77,800	89,509	83,102	84,223	85,376

Increase in insurance as property values were increased by Historical Society for insurance purposes for 2024. Increase in costs for 2024 as have already given them \$7,500.00 for Pavillion repairs done in 2023

Historical Society has asked for \$5000 more \$45000 instead of \$40000 - extra \$5000 not included in budget

Have also requested Public Works trade in vehicle





PO Box 813 Rimbey, AB T0C 2J0

November 24, 2023

Mayor & Council Town of Rimbey PO Box 350 Rimbey, AB TOC 2J0

Dear Mayor & Council:

RE: FUNDING REQUEST FOR 2024

The Rimbey Historical Society is seeking an operational grant from the Town of Rimbey in the amount of \$45,000, for this upcoming calendar year 2024.

This grant is paramount in aiding the Rimbey Historical Society to carry out our Society's mission, goals and objectives. The funding is also vital for; the continued operation, repair and maintenance of the Museum's buildings, the Paskapoo Park green-space grounds, and the museum's artifacts & collections. It also assists in helping to paying for the Museum Administrator/Curator's position.

The Rimbey Historical Society's Board is comprised entirely of volunteers, who freely give hundreds of hours of their time throughout the year, to ensure the Museum and ancillary facilities are operated and maintained in a safe and efficient manner for the residents and visitors to enjoy.

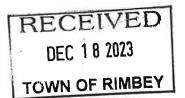
The Museum and Park plays a vital role in Rimbey by providing; a museum with a cornucopia of artifacts & displays, a community green-space for visitors to enjoy, tourism and cultural activities within our community, education to people about the heritage and history of bygone days in Rimbey, and economic activity within our community.

Over the past umpteen years the Town has consistently provided financial support to the Rimbey Historical Society to carryout its' endeavours - we are appreciative and very grateful for that.

I have attached a copy of the Rimbey Historical Society's Mission Statement for your review. The Society will send the Town, under separate cover, our 2023 financials by the end of January 2024. If you require more information regarding our request, please feel free to contact the undersigned.


Sincerely,

W. A.(Bill) Hval President, Rimbey Historical Society



enc:





PasKaPoo Historical Park Smithson International Truck Museum

Mission is

To Preserve the History & Heritage

of the Rimbey & Area Community

By Providing a Maintained,

Local Historic Recreation Facility,

Which Will Strengthen Community

Bonds for the Present &

Future Generations

171 of 244





Phone/Fax: 403-843-2004 5620-51St Rimbey, AB Box 813 - TOC 2JO paskapoo@telus.net facebook.com/RimbeyMuseum

March 14, 2023

Lori Hillis Chief Administrative Officer Re: Request for Town's Pickup Transfer


Dear Ms. Hillis, This letter is further to our discussion of March 8, 2023. The Town of Rimbey is scheduled to replace a Public Works pickup either this year or next year.

Let this letter serve as a formal request, that the Rimbey Historical Society would like to purchase the said surplus pickup for the cost of \$1. The unit would be used exclusively at the Park as a service utility vehicle.

If you require more information or have any questions, please contact the undersigned at (867) 621-2455.

A flvat WA

President, Rimbey Historical Society





	2023 Budget	2024 Budget	2025 Plan	2026 Plan	2027 Plan
Revenues					
Rent	15,060	18,000	18,000	18,000	18,000
Other Revenue - BYAS Donation		5,000	5,000	5,000	5,000
Subtotal Revenues	15,060	23,000	23,000	23,000	23,000
Expenditures					
Goods and services	15,220	16,844	17,121	17,405	17,696
Subtotal Expenditures	15,220	16,844	17,121	17,405	17,696
Net Operating Costs	(160)	6,156	5,879	5,595	5,304

BLINDMAN YOUTH ACTION BUILDING



	2023 Budget	2024 Budget	2025 Plan	2026 Plan	2027 Plan
Revenues					
Provincial funding - FCSS	190,424	198,993	198,993	198,993	198,993
FCSS Rental Grant	39,991	39,991	39,991	39,991	39,991
Subtotal Revenues	230,415	238,984	238,984	238,984	238,984
Expenditures					
Handi Van Society	20,000	20,000	20,000	20,000	20,000
Provincial Transfers to Rimbey FCSS	190,424	198,993	198,993	198,993	198,993
Town funding to FCSS - per agreement	23,803	24,874	24,874	24,874	24,874
FCSS Rental Grant	39,991	39,991	39,991	39,991	39,991
Boys and Girls Club	10,320	10,320	10,320	10,320	10,320
Rimbey Ag Society	0				
Rimbey Exhibition and Rodeo Assoc	2,000	2,000	2,000	2,000	2,000
Community Events Grants	5,000	5,000	5,000	5,000	5,000
Subtotal Expenditures	291,538	301,178	301,178	301,178	301,178
Net Operating Costs	(61,123)	(62,194)	(62,194)	(62,194)	(62,194)

FCSS and Community Groups

Boys and Girls Club:

Boys and Girls Club is requesting and additional \$5,000 from 2023 (\$10,000 increased to \$15,000) This has not been included in the budget. \$10320 is what they received last year

Rimbey & District Attraction and Retention Committee

Request funding of .50 per capital 1284.50 This request has not been included in the budget.

Community Events Grants:

Community Grant applications total \$10,000 (20 \$500 grants) Included in budget is \$5,000 which gives each applicant \$250 instead of \$500 towards their event



BLINDMAN HANDIVAN SOCIETY PO BOX 982 RIMBEY, AB TOC 2J0

February 1/2024

Town of Rimbey PO Box 350 Rimbey, AB. T0C 2J0

To Whom It May Concern:

We are writing to request that we be put in the next budget for \$20,000/year to assist in covering our driver's wages which is the same amount provided by the County of Ponoka.

Thank you for your continued support of our services.

A. Potty

New Roxanne Anderson, / past treasurer Barb Patey Treasurer

> RECEIVED FEB 0-1 2024 TOWN OF RIMBEY



,7 PM ,4/30/24 Accrual Basis

Blindman Handi-Van Society Balance Sheet As of December 31, 2023

	Dec 31, 23
ASSETS	
Current Assets	
Chequing/Savings	15.898.62
ATB Main account	55,987.88
Donation Account	
Total Chequing/Savings	71,886.50
Accounts Receivable	
Accounts Receivable	1,343.14
Total Accounts Receivable	1,343.14
Total Current Assets	73,229.64
Fixed Assets	
new van 2022	90,455.02
Vehicles	74,727.50
Total Fixed Assets	165,182.52
TOTAL ASSETS	238,412.16
LIABILITIES & EQUITY Liabilities Current Liabilities Accounts Payable Accounts Payable	782.94
Total Accounts Payable	782.94
Other Current Liabilities	
GST Paid on Purchases	-1,140.50
GST/HST Payable	-278.75
Total Other Current Liabilities	-1,419.25
Total Other Current Liabilities Total Current Liabilities	-1,419.25 636.3
Total Current Liabilities Total Liabilities Equity	-636.3 ⁻ -636.3 ⁻
Total Current Liabilities Total Liabilities Equity Opening Balance Equity	-636.3 -636.3 579.7
Total Current Liabilities Total Liabilities Equity Opening Balance Equity Unrestricted Net Assets	-636.3 -636.3 579.7 249,494.8
Total Current Liabilities Total Liabilities Equity Opening Balance Equity	-636.3 -636.3 579.7 249,494.8
Total Current Liabilities Total Liabilities Equity Opening Balance Equity Unrestricted Net Assets	-636.3



12:38 PM

01/30/24 Accrual Basis

Blindman Handi-Van Society Profit & Loss

December 2023

	Dec 23
Ordinary Income/Expense	
Income	000.42
Interest Revenue	860.43 -1.73
over/under Revenue	-1.75
Services New van Trips	795.00
old van Income	1,173.00
old van income	
Total Services	1,968.00
Total Income	2, 8 26:70
Expense	
Advertising & Promotions	111.75
Bookkeeping Fees	1,301.00
Contract labour	2,835.00
Fuel	179.83
Fuel New Van	369.36
Fuel old van	
Total Fuel	549.19
Office supplies	71.22
Repairs and Maintance	
Repair and Maintance Old Van	197.29
Total Repairs and Maintance	197.29
Total Expense	5,065.45
Net Ordinary Income	-2,238.75
t Income	-2,238.75





Rimbey Family & Community Support Services Rimbey Community Home Help Services



Rimbey Community Home Help Services Box 404 Rimbey, AB TOC 2JO Phone: (403) 843-2030 Fax: (403) 843-3270 www.rimbeyfcss.com Email: info@rimbeyfcss.com

December 22, 2023

Town of Rimbey Box 350 Rimbey, AB. TOC 2J0

Dear Craig Douglas and Town of Rimbey Council,

Re: Rimbey FCSS (Family and Community Support Services) 2024 Budget request

The Rimbey FCSS Board of Directors would like to request your municipal contribution to the 2024 Rimbey FCSS Budget.

The FCSS Agreement for January 1, 2023-December 31, 2025 states the province uses an 80/20 matching split for FCSS budgets.

On April 1, 2023 the province provided additional funding to all FCSS programs across the province which changed the rate for the 80/20 split. The province now contributes \$198,993,09 as their 80% and the municipalities are required to contribute \$49,748 - and since we have 2 municipalities contributing, this amount is split equally between the Town of Rimbey and Ponoka County at \$24,874 each.

We appreciate your ongoing support and want to thank you for all the help you extend to us throughout the years.

On behalf of the Rimbey FCSS Board of Directors

Yours truly,

Moty Jus

Misty Griffith Rimbey FCSS Operations Manager

cc/Pmakofka





RIMBEY FAMILY COMMUNITY SUPPORT SERVICES

Propose	d Budget for January 1 - December 31, 20	024	
REVENUE	Includes		24 Proposed
INTEREST		\$	9,500.00
SENIORS ASSISTANCE	PROGRAM: MOW, LL,	\$	44,600.00
COUNTY FUNDING	per prev year actual	\$	24,874.00
PROVINCIAL GOVERNM	MENT FUNDING	\$	198,993.09
TOWN FUNDING		\$	24,874.00
Other Income		\$	47,991.00
SUMMER STUDENT FU	NDING	\$	4,000.00
TOTAL REVENUE		\$	354,832.09
EXPENSES			
MILEAGE:		\$	2,500.00
OCCUPANCY/ADMINIS	TRATIVE EXPENSES:	\$	66,982.09
Operating Expenses		\$	1,500.00
PROGRAMS WAGES &	SUPPLIES:	\$	140,850.00
Salaries		\$	139,500.00
Staff Development		\$	3,500.00
TOTAL EXPENSES		\$	354,832.09

Net Income

CD - Community Development K for K - Kitz for Kids Educ. - Education HC - Home care LL - Life line HCPC - Home Care Coord. SIRC - Srs. Info & Ref. Coord. HCS - Home care aide SD - Staff development

HS - Housekeeping MOW - Meals on Wheels ADSP - Adult Day Support FR - Family Resource BBBS - Big Broth.Big Sisters TT - Travel time \$0.00





Town of Rimbey

Rimbey, AB TOC 2J0

Re: Funding Request

February 5, 2024

Dear Rimbey Town Council,

We would like to take this opportunity to thank the Rimbey Town Council for their ongoing support and belief in what BGC Wolf Creek Rimbey is doing in the community for children and youth.

Attached you will find a full presentation that details the successes we saw in 2023 and the plans we have for 2024.

Our request for the Rimbey Town Council is three-fold this year.

- General Funding: Annually the Rimbey Town Council has been donating \$10,000 to the BGC Rimbey program. In 2024 we would ask that they increase this amount to \$15,000 for 2025 to account for the increase in programs and costs the agency incurs.
- Swim Passes: Last summer the Rimbey Town Council provided 200 swimming passes for our Summer Camp. This was very appreciated by the youth and parents as the children really enjoyed their time enjoying the pool. We would respectfully request that the Rimbey Town supply us with 200 swim passes for the 2023 Summer Camp.
- Facility: We have not been able to obtain a permanent home for the BGC in Rimbey and would appreciate any support or information the Town Council can provide us in that regard.

Once again, thank you for all of your support and we look forward to our continued partnership in the future.

Sincerely,

Beth Reitz Executive Director

4907 49St. PO Box 1671 Rimbey, AB T0C 2J0

Program Director: Ria Lartec 403-704-6641 rimbeydirector@bgcwolfcreek.com

Executive Director: Beth Reitz 403-783-3112 beth@bgcwolfcreek.com



BGC Rimbey JANUARY 1 to DECEMBER 31, 2024

INCOME		2024
CHILD CARE FEES	ľ	2024
Staff Retention Stability	\$	10,000.00
Subsidized ASP/SOD Child Care Fees (14 based on \$10ASP/\$25SOD)	\$	20,000.00
Non-Subsidized ASP/SOD Child Care fees	\$	21,000.00
Subsidized Summer Camp Fees (18 based on \$25)	\$	9,500.00
Non-Subsidized Summer Camp Fees	\$	9,000.00
CSJ - PENDING	\$	5,000.00
DEFERRED/SAVINGS REVENUE	\$	22,000.00
FCSS (Mentoring)	\$	10,000.00
FUNDRAISERS - PENDING	Ψ	10,000.00
Carnival For Kids	\$	6,000.00
Bowl/Curl-For Kids	\$	8,000.00
Santa's Bids For Kids	\$	5,000.00
Miscellaneous	\$	2,000.00
MISCELLANEOUS GRANTS AND DONATIONS - PENDING	\$	20,000.00
PONOKA COUNTY - PENDING	\$	10,000.00
TOWN OF RIMBEY	\$	10,200.00
UNITED WAY GRANT 2023/2024	\$	5,000.00
UNITED WAY GRANT 2023/2024	\$	5,000.00
TOTAL INCOME		177,700.00
	φ	177,700.00
EXPENSES		
	•	
BGC OF WOLF CREEK (12% yearly budget)	\$	20,000.00
TOTAL ADMINSTRATION EXPENSES	\$	20,000.00
GENERAL PROGRAMMING COSTS		
DIRECTOR of SUPPORT PROGRAMS (5%)	\$	2,600.00
DIRECTOR of SUPPORT PROGRAMS (5%) DIRECTOR of CHILD CARE	\$ \$	2,600.00 12,168.00
DIRECTOR of SUPPORT PROGRAMS (5%) DIRECTOR of CHILD CARE PROGRAM MANAGER/MENTORING COORDINATOR	\$	12,168.00
DIRECTOR of SUPPORT PROGRAMS (5%) DIRECTOR of CHILD CARE PROGRAM MANAGER/MENTORING COORDINATOR Wages	\$ \$	12,168.00 28,140.00
DIRECTOR of SUPPORT PROGRAMS (5%) DIRECTOR of CHILD CARE PROGRAM MANAGER/MENTORING COORDINATOR Wages M.E.R.C. (11.5%)	\$ \$ \$	12,168.00 28,140.00 6,000.00
DIRECTOR of SUPPORT PROGRAMS (5%) DIRECTOR of CHILD CARE PROGRAM MANAGER/MENTORING COORDINATOR Wages M.E.R.C. (11.5%) BGC MEMBERSHIP FEES	\$ \$ \$ \$	12,168.00 28,140.00 6,000.00 300.00
DIRECTOR of SUPPORT PROGRAMS (5%) DIRECTOR of CHILD CARE PROGRAM MANAGER/MENTORING COORDINATOR Wages M.E.R.C. (11.5%) BGC MEMBERSHIP FEES BENEVOLENT FUND	\$ \$ \$ \$ \$	12,168.00 28,140.00 6,000.00 300.00 500.00
DIRECTOR of SUPPORT PROGRAMS (5%) DIRECTOR of CHILD CARE PROGRAM MANAGER/MENTORING COORDINATOR Wages M.E.R.C. (11.5%) BGC MEMBERSHIP FEES BENEVOLENT FUND INSURANCE	\$ \$ \$ \$ \$ \$ \$ \$	12,168.00 28,140.00 6,000.00 300.00 500.00 1,000.00
DIRECTOR of SUPPORT PROGRAMS (5%) DIRECTOR of CHILD CARE PROGRAM MANAGER/MENTORING COORDINATOR Wages M.E.R.C. (11.5%) BGC MEMBERSHIP FEES BENEVOLENT FUND INSURANCE JANITORIAL SUPPLIES	\$ \$ \$ \$ \$ \$ \$ \$ \$ \$ \$ \$ \$	12,168.00 28,140.00 6,000.00 300.00 500.00 1,000.00 300.00
DIRECTOR of SUPPORT PROGRAMS (5%) DIRECTOR of CHILD CARE PROGRAM MANAGER/MENTORING COORDINATOR Wages M.E.R.C. (11.5%) BGC MEMBERSHIP FEES BENEVOLENT FUND INSURANCE JANITORIAL SUPPLIES MARKETING & PROMOTIONS	\$ \$ \$ \$ \$ \$ \$ \$ \$ \$ \$ \$ \$ \$ \$ \$ \$ \$ \$	12,168.00 28,140.00 6,000.00 300.00 500.00 1,000.00 300.00 750.00
DIRECTOR of SUPPORT PROGRAMS (5%) DIRECTOR of CHILD CARE PROGRAM MANAGER/MENTORING COORDINATOR Wages M.E.R.C. (11.5%) BGC MEMBERSHIP FEES BENEVOLENT FUND INSURANCE JANITORIAL SUPPLIES MARKETING & PROMOTIONS MILEAGE/FUEL (30L x \$1.40 x 12)	\$ \$ \$ \$ \$ \$ \$ \$ \$ \$ \$ \$ \$	12,168.00 28,140.00 6,000.00 300.00 500.00 1,000.00 300.00
DIRECTOR of SUPPORT PROGRAMS (5%) DIRECTOR of CHILD CARE PROGRAM MANAGER/MENTORING COORDINATOR Wages M.E.R.C. (11.5%) BGC MEMBERSHIP FEES BENEVOLENT FUND INSURANCE JANITORIAL SUPPLIES MARKETING & PROMOTIONS MILEAGE/FUEL (30L x \$1.40 x 12) OFFICE EXPENSES	\$ \$ \$ \$ \$ \$ \$ \$ \$ \$ \$ \$ \$ \$ \$ \$ \$ \$ \$	12,168.00 28,140.00 6,000.00 300.00 500.00 1,000.00 300.00 750.00 1,500.00
DIRECTOR of SUPPORT PROGRAMS (5%) DIRECTOR of CHILD CARE PROGRAM MANAGER/MENTORING COORDINATOR Wages M.E.R.C. (11.5%) BGC MEMBERSHIP FEES BENEVOLENT FUND INSURANCE JANITORIAL SUPPLIES MARKETING & PROMOTIONS MILEAGE/FUEL (30L x \$1.40 x 12) OFFICE EXPENSES Office Capital Expenditures	\$\$ \$\$<	12,168.00 28,140.00 6,000.00 300.00 500.00 1,000.00 300.00 750.00 1,500.00
DIRECTOR of SUPPORT PROGRAMS (5%) DIRECTOR of CHILD CARE PROGRAM MANAGER/MENTORING COORDINATOR Wages M.E.R.C. (11.5%) BGC MEMBERSHIP FEES BENEVOLENT FUND INSURANCE JANITORIAL SUPPLIES MARKETING & PROMOTIONS MILEAGE/FUEL (30L x \$1.40 x 12) OFFICE EXPENSES Office Capital Expenditures Office Rent/Phone (\$650/mth)	\$\$ \$\$<	12,168.00 28,140.00 6,000.00 300.00 500.00 1,000.00 750.00 1,500.00 300.00 7,800.00
DIRECTOR of SUPPORT PROGRAMS (5%) DIRECTOR of CHILD CARE PROGRAM MANAGER/MENTORING COORDINATOR Wages M.E.R.C. (11.5%) BGC MEMBERSHIP FEES BENEVOLENT FUND INSURANCE JANITORIAL SUPPLIES MARKETING & PROMOTIONS MILEAGE/FUEL (30L x \$1.40 x 12) OFFICE EXPENSES Office Capital Expenditures Office Rent/Phone (\$650/mth) Photocopies	\$ \$ <t< td=""><td>12,168.00 28,140.00 6,000.00 300.00 500.00 1,000.00 750.00 1,500.00 1,500.00 7,800.00 600.00</td></t<>	12,168.00 28,140.00 6,000.00 300.00 500.00 1,000.00 750.00 1,500.00 1,500.00 7,800.00 600.00
DIRECTOR of SUPPORT PROGRAMS (5%) DIRECTOR of CHILD CARE PROGRAM MANAGER/MENTORING COORDINATOR Wages M.E.R.C. (11.5%) BGC MEMBERSHIP FEES BENEVOLENT FUND INSURANCE JANITORIAL SUPPLIES MARKETING & PROMOTIONS MILEAGE/FUEL (30L x \$1.40 x 12) OFFICE EXPENSES Office Capital Expenditures Office Rent/Phone (\$650/mth) Photocopies Office Supplies	\$ \$ <t< td=""><td>12,168.00 28,140.00 6,000.00 300.00 500.00 1,000.00 750.00 1,500.00 300.00 7,800.00 600.00 300.00</td></t<>	12,168.00 28,140.00 6,000.00 300.00 500.00 1,000.00 750.00 1,500.00 300.00 7,800.00 600.00 300.00
DIRECTOR of SUPPORT PROGRAMS (5%) DIRECTOR of CHILD CARE PROGRAM MANAGER/MENTORING COORDINATOR Wages M.E.R.C. (11.5%) BGC MEMBERSHIP FEES BENEVOLENT FUND INSURANCE JANITORIAL SUPPLIES MARKETING & PROMOTIONS MILEAGE/FUEL (30L x \$1.40 x 12) OFFICE EXPENSES Office Capital Expenditures Office Rent/Phone (\$650/mth) Photocopies Office Supplies PROGRAM ADVERTISING	\$ \$ <t< td=""><td>12,168.00 28,140.00 6,000.00 300.00 500.00 1,000.00 750.00 1,500.00 7,800.00 7,800.00 600.00 300.00 500.00</td></t<>	12,168.00 28,140.00 6,000.00 300.00 500.00 1,000.00 750.00 1,500.00 7,800.00 7,800.00 600.00 300.00 500.00
DIRECTOR of SUPPORT PROGRAMS (5%) DIRECTOR of CHILD CARE PROGRAM MANAGER/MENTORING COORDINATOR Wages M.E.R.C. (11.5%) BGC MEMBERSHIP FEES BENEVOLENT FUND INSURANCE JANITORIAL SUPPLIES MARKETING & PROMOTIONS MILEAGE/FUEL (30L x \$1.40 x 12) OFFICE EXPENSES Office Capital Expenditures Office Rent/Phone (\$650/mth) Photocopies Office Supplies PROGRAM ADVERTISING PROGRAM CAPITAL	\$ \$ <td< td=""><td>12,168.00 28,140.00 6,000.00 300.00 500.00 1,000.00 750.00 1,500.00 7,800.00 7,800.00 600.00 300.00 500.00 750.00</td></td<>	12,168.00 28,140.00 6,000.00 300.00 500.00 1,000.00 750.00 1,500.00 7,800.00 7,800.00 600.00 300.00 500.00 750.00
DIRECTOR of SUPPORT PROGRAMS (5%) DIRECTOR of CHILD CARE PROGRAM MANAGER/MENTORING COORDINATOR Wages M.E.R.C. (11.5%) BGC MEMBERSHIP FEES BENEVOLENT FUND INSURANCE JANITORIAL SUPPLIES MARKETING & PROMOTIONS MILEAGE/FUEL (30L x \$1.40 x 12) OFFICE EXPENSES Office Capital Expenditures Office Rent/Phone (\$650/mth) Photocopies Office Supplies PROGRAM ADVERTISING PROGRAM CAPITAL REGISTRATION COSTS/WAGES (10%)	\$ \$ <t< td=""><td>12,168.00 28,140.00 6,000.00 300.00 500.00 1,000.00 750.00 1,500.00 7,800.00 7,800.00 600.00 300.00 500.00 750.00 3,975.00</td></t<>	12,168.00 28,140.00 6,000.00 300.00 500.00 1,000.00 750.00 1,500.00 7,800.00 7,800.00 600.00 300.00 500.00 750.00 3,975.00
DIRECTOR of SUPPORT PROGRAMS (5%) DIRECTOR of CHILD CARE PROGRAM MANAGER/MENTORING COORDINATOR Wages M.E.R.C. (11.5%) BGC MEMBERSHIP FEES BENEVOLENT FUND INSURANCE JANITORIAL SUPPLIES MARKETING & PROMOTIONS MILEAGE/FUEL (30L x \$1.40 x 12) OFFICE EXPENSES Office Capital Expenditures Office Rent/Phone (\$650/mth) Photocopies Office Supplies PROGRAM ADVERTISING PROGRAM CAPITAL REGISTRATION COSTS/WAGES (10%) STAFF AND VOLUNTEER APPRECIATION	\$ \$ <td>12,168.00 28,140.00 6,000.00 300.00 500.00 1,000.00 750.00 1,500.00 7,800.00 7,800.00 600.00 300.00 500.00 750.00 3,975.00 1,000.00</td>	12,168.00 28,140.00 6,000.00 300.00 500.00 1,000.00 750.00 1,500.00 7,800.00 7,800.00 600.00 300.00 500.00 750.00 3,975.00 1,000.00
DIRECTOR of SUPPORT PROGRAMS (5%) DIRECTOR of CHILD CARE PROGRAM MANAGER/MENTORING COORDINATOR Wages M.E.R.C. (11.5%) BGC MEMBERSHIP FEES BENEVOLENT FUND INSURANCE JANITORIAL SUPPLIES MARKETING & PROMOTIONS MILEAGE/FUEL (30L x \$1.40 x 12) OFFICE EXPENSES Office Capital Expenditures Office Rent/Phone (\$650/mth) Photocopies Office Supplies PROGRAM ADVERTISING PROGRAM CAPITAL REGISTRATION COSTS/WAGES (10%)	\$ \$	12,168.00 28,140.00 6,000.00 300.00 500.00 1,000.00 750.00 1,500.00 7,800.00 7,800.00 600.00 300.00 500.00 750.00 3,975.00 1,000.00 2,000.00
DIRECTOR of SUPPORT PROGRAMS (5%) DIRECTOR of CHILD CARE PROGRAM MANAGER/MENTORING COORDINATOR Wages M.E.R.C. (11.5%) BGC MEMBERSHIP FEES BENEVOLENT FUND INSURANCE JANITORIAL SUPPLIES MARKETING & PROMOTIONS MILEAGE/FUEL (30L x \$1.40 x 12) OFFICE EXPENSES Office Capital Expenditures Office Capital Expenditures Office Rent/Phone (\$650/mth) Photocopies Office Supplies PROGRAM ADVERTISING PROGRAM CAPITAL REGISTRATION COSTS/WAGES (10%) STAFF AND VOLUNTEER APPRECIATION STAFF AND VOLUNTEER TRAINING	\$ \$ <td>12,168.00 28,140.00 6,000.00 300.00 500.00 1,000.00 750.00 1,500.00 7,800.00 7,800.00 7,800.00 300.00 500.00 750.00 3,975.00 1,000.00 2,000.00</td>	12,168.00 28,140.00 6,000.00 300.00 500.00 1,000.00 750.00 1,500.00 7,800.00 7,800.00 7,800.00 300.00 500.00 750.00 3,975.00 1,000.00 2,000.00
DIRECTOR of SUPPORT PROGRAMS (5%) DIRECTOR of CHILD CARE PROGRAM MANAGER/MENTORING COORDINATOR Wages M.E.R.C. (11.5%) BGC MEMBERSHIP FEES BENEVOLENT FUND INSURANCE JANITORIAL SUPPLIES MARKETING & PROMOTIONS MILEAGE/FUEL (30L x \$1.40 x 12) OFFICE EXPENSES Office Capital Expenditures Office Rent/Phone (\$650/mth) Photocopies Office Supplies PROGRAM ADVERTISING PROGRAM CAPITAL REGISTRATION COSTS/WAGES (10%) STAFF AND VOLUNTEER APPRECIATION STAFF AND VOLUNTEER TRAINING STAFF RETENTION MONEY	\$ \$	12,168.00 28,140.00 6,000.00 300.00 500.00 1,000.00 750.00 1,500.00 7,800.00 7,800.00 600.00 300.00 500.00 750.00 3,975.00 1,000.00 2,000.00



Total General Programming	\$	84,133.00
ASP & SOD PROGRAMMING		
PROGRAM COORDINATOR		
Wages	\$	25,400.00
PROGRAM ASSISTANT		
Wages	\$	14,500.00
M.E.R.C. 11.5%	\$	4,550.00
FLOAT/CASUAL STAFF	\$	3,500.00
STAFF BENEFITS	\$	1,000.00
PROGRAMMING COSTS	\$	5,675.00
Total ASP & SOD Programming	\$	54,625.00
SUMMER CAMP PROGRAMMING		
PROGRAM DIRECTOR		
Wages	\$	1,680.00
PROGRAM COORDINATOR		
Wages	\$	6,482.00
PROGRAM ASSISTANT x 2		
Wages	\$	8,960.00
M.E.R.C. 11.5%	\$	2,000.00
PROGRAMMING COSTS	\$	5,800.00
Total Summer Camp Programming	\$	24,922.00
TEEN/TORCH PROGRAMMING		
TEEN PROGRAM COST		
Total Teen Programming	\$	-
MENTORING PROGRAM EXPENSES		
PROGRAMMING COSTS	\$	800.00
Total Mentoring Programming	\$	800.00
TOTAL PROGRAMMING EXPENSES	\$	164,480.00
FUNDRAISING EXPENSES		
FUNDRAISING EXPENSES	\$	250.00
CARNIVAL FOR KIDS FUNDRAISER	\$	350.00
MENTORING FUNDRAISER	\$	850.00
GRANTS AND OUTCOME MEASUREMENTS	\$	1,500.00
TOTAL FUNDRAISING EXPENSES	\$	2,950.00
TOTAL DISBURSEMENTS		187,430.00
NET INCOME	-\$	9,730.00



PONOKA YOUTH CENTRE ASSOCIATION (Operating as Boys & Girls Club of Wolf Creek) Rimbey Programming & Activities

(Schedule 2)

Year Ended December 31, 2022

		Budget naudited) 2022	2022	2021
REVENUE Grants Fees Fundraising Donations Interest income Government assistance	\$	48,700 14,000 7,000 - - -	\$ 44,542 17,275 9,336 4,868 2,056 	\$ 33,709 14,058 4,406 9,253 493 5,943 67,862
EXPENSES Direct programming expenses Administration expenses Facility expenses Fundraising costs and expenses	_	69,700 59,387 11,400 4,500 2,300	78,077 62,691 11,936 5,700 464	48,904 8,682 2,841 402
EXCESS (DEFICIENCY) OF REVENUE OVER EXPENSES	\$	77,587	\$ 80,791 (2,714)	\$ 60,829 7,033





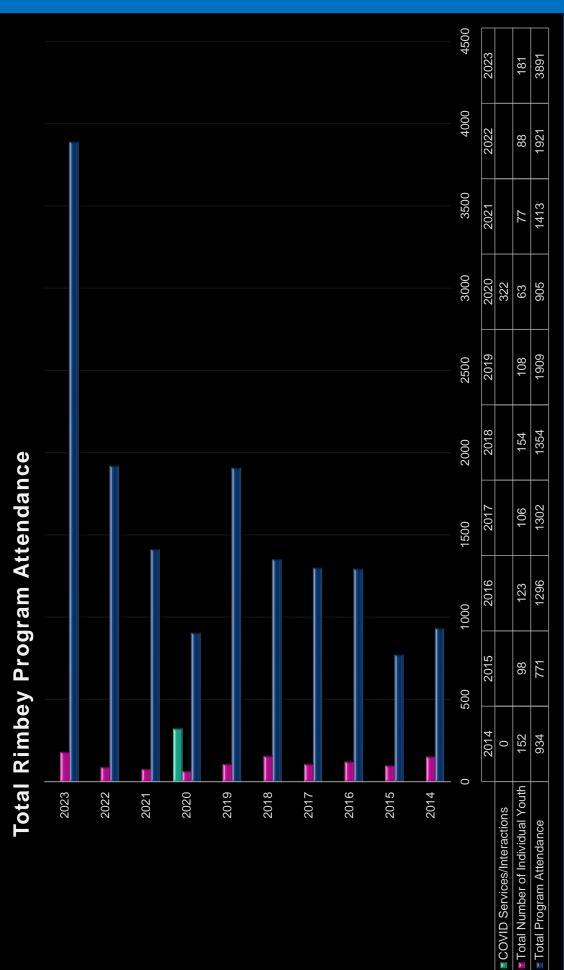
And Local And Lo

FUNDING REQUEST 2025





2023 Program Attendance



2023 was our biggest year yet! yet! We more then doubled our growth!



AFTER SCHOOL PROGRAM AGES 5-12

We are thrilled to announce that the After School Program is now a Licensed Child Care Program as of February 1, 2023! After a year of work, this is something we are quite proud of. The program now runs five days a week and parents can receive Government Subsidy to send their children!





S.O.D. PROGRAM (SCHOOL'S OUT DAY) AGES 5-12

S.O.D. is a program for school Professional Development Days. The program offers children a fun-filled day of recreation, crafts and games. This program also runs over the Spring Break week and School Inclement Weather Days.





SUMMER CAMP AGES 5-12

In 2023, Summer Camp ran 5 days a week and ran out of the Rimbey Christian School. This allowed for more children to attend and more space to run programs. We had 864 visits from 76 individual youth!






COUNSELLING PROGRAM

psychologist available to families at no charge. This has proven to be very needed and well received in the community. In 2023 we had 18 individuals access this program. We anticipate it to grow in 2024. The believe this will continue to assist with the mental health crisis we see sessions are entirely free and do not require any referrals. We truly In 2023 we were very excited to have a therapist and also a child going on in our communities.



MENTORING PROGRAMS

In 2023, we made a major change to our Big Brothers Big Sisters Program. We Big Brothers Big Sisters Program. We closed down the agency and started for closed down the Boys and Girls Club. This created more efficiency both financially and administratively, with little impact on the mentoring program itself. In 2023 we saw an increase to 32 matches from 17 the year before! This change has proven to be very beneficial to the agency and the commuity.



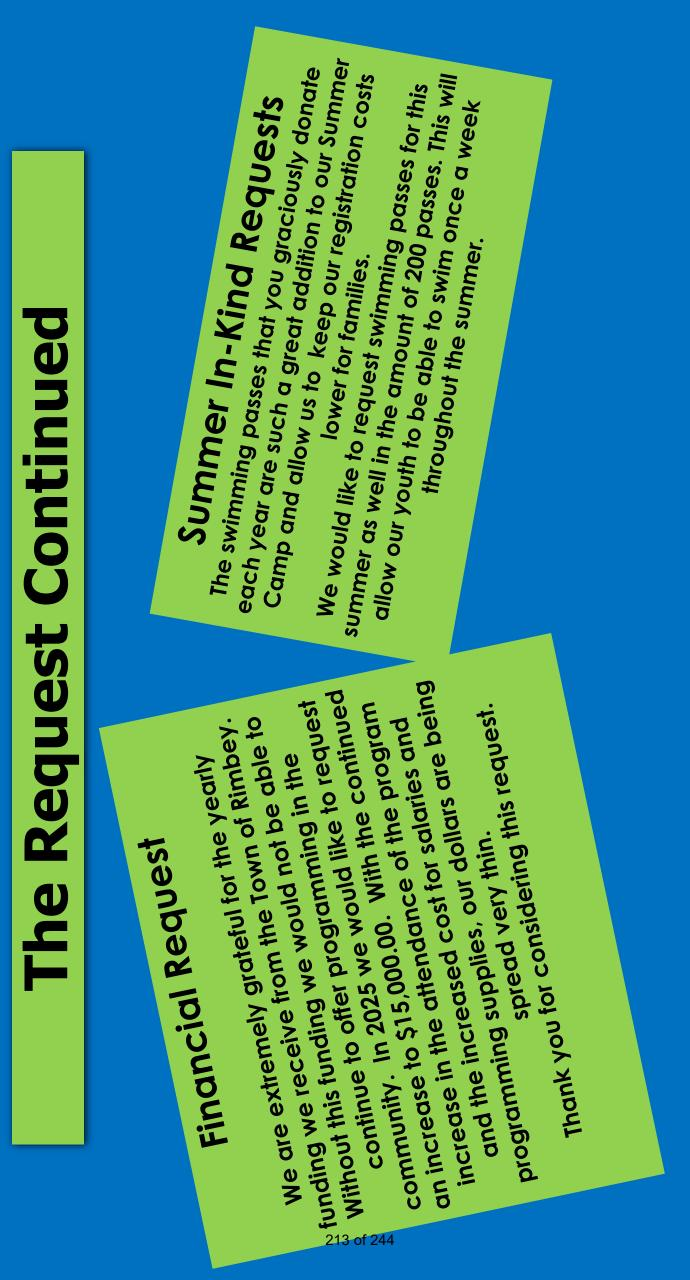


The Request

programming where they can experience new opportunities, overcome barriers, build BGC of Wolf Creek's desire is to continue to offer the youth of Rimbey safe, supportive positive relationships and develop confidence and skills for life. As can be seen from our report, the BGC Wolf Creek agency continues to grow in Rimbey and demands of the community of Rimbey as well as the number of individuals accessing and serve the community. The programs are growing and adapting to meet the needs the programs are increasing. ⁸In order for this to continue, two things need to happen. First, the continued presence of BGC Rimbey relies on the on-going financial support of the Town of Rimbey. Without the annual funding, the program would not be able to stay in the Town of Rimbey. Secondly, we require a different location in order to grow and continue our programming. It is proving to be quite problematic to find adequate space in the community. Currently we are operating out of the upstairs of the Nazarene Church but it is only a temporary

Thank you for your ongoing support and we look forward to continuing to build into the solution and will not allow us to continue to grow.







grow!

community to be a part of programs that enable them to learn and The financial and in-kind donations from the town of Rimbey has allowed hundreds of children, youth and families in your





Rimbey Neighbourhood Place

TOWN OF RIMBEY GRANT REPORT 2023

In May 2023 Neighbourhood Place received a \$10,000 grant from the Town of Rimbey with the stipulation that Neighbourhood Place provides statistics of the number of families impacted by the program and the number of other people who have been assisted.

Please refer to the following statistics below

As of April, to December 2023 we have seen a total of **546 families** (parents and children) attend our programs. * We did not run programming in July/August.

Parent Support Group

Adults = 99

Children = 152

• Mom and Baby Group (started in September)

Adults = 39

Children = 42

• Drop-In Play Group

Adults = 99

Children = 115

Additional walk-ins ("other" people assisted)

- April to September 2023, average of 2 walk-ins a week
- From October to December 2023, an average of 4 walk-ins a week.

April to December 2023 Rimbey Neighbourhood Place has seen an **average of 72 additional individuals seeking support.**

Rimbey Neighbourhood Place would like to thank the Town Council for their generous support. These funds were vital to our programming and day-to-day operations. Thank you for supporting Rimbey Families!

Samantha Sansome

Rimbey Neighbourhood Place





September 11, 2023

Dear Mayor Pankiw and Council members,

As Chair of the Rimbey and District Healthcare Provider Attraction and Retention Committee (known as ARC), I am sending you this letter to request Rimbey Council's financial support for the committee's local work. We are a volunteer committee made up of professional and community leaders who give their time to the important work of recognizing and supporting the healthcare provider community in Rimbey.

In the past, we have received funds from both the Town of Rimbey and Ponoka County (at \$.50 per capita) which has helped significantly in a range of attraction, welcome, retention and appreciation events and activities for physicians, nursing staff, pharmacists, etc. The kinds of activities that we have organized to date include thank-you treats and baking to the Rimbey hospital and long term care centre, welcome baskets to new physicians and internationally educated nurses, coffee cards for residents, medical students and locums visiting our community, and skills weekends for post-secondary students studying health professional programs. There is a pamphlet about our committee and its work included with this request.

We have many new activities planned for the upcoming fall, winter and spring seasons. With your contribution, as well as funds from Ponoka County and grants from RhPAP, we will be able to continue this important work.

Thank you for your consideration,

Keberali Acidal

Rebekah Seidel Chair, Rimbey and District Attraction and Retention Committee





SPONSORSHIP LETTER

November 30, 2023

Town Of Rimbey Attention: Sponsorship

We would like to thank you, *so much*, for your sponsorship of our Rodeo in past years!! Your support for our community is admirable.

We would greatly appreciate if you could, again, be our EMS Major Sponsor at a cost of **\$2000.** Or any amount you feel you could donate to us. A tax receipt is available.

The Rimbey Exhibition Association board members, as well as many volunteers try each year to put on a great Rodeo, where folks can take part in or just watch all the excitement. We try to make this a weekend where the families can come and everyone can take part, in some way, and enjoy. We are having a C.A.R.A. sanctioned Rodeo again this year. The date of our 2024 Rodeo is July 12, 13 &14.

The Rimbey Rodeo is one of the areas largest celebrations, entertaining young, old and all those in between. It is a community event, which is enjoyed and attended by many, both local residents and those from afar.

On behalf of the Rimbey Exhibition Association, I would like to thank you for your time and consideration. You may contact me for any further information you may require.

A Big Thank-You from us all.

Yours truly,

Hazel Street Promotions Director Rimbey Exhibition Association 403-843-6629 Cell: 403-704-4010

Box 124, Rimbey, AB T0C 2J0



2024 COMMUNITY GRANT APPLICATIONS				
ORGANIZATION	REQUESTED AMOUNT	EVENT		
Beatty Heritage House	\$ 500.00	BBQ Lunch after Rodeo Parade		
Blindman Valley Lions Club	\$ 500.00	Christmas Day Dinner		
Blindman Valley Rod & Gun Club	\$ 500.00	Rimbey Sportsman Show		
Central Alberrta Raceways	\$ 500.00	Promoting Outdoor Motorsport Facility		
Kinsmen Club	\$ 500.00	Christmas Banquet		
Ladies Auxiliary to RHCC	\$ 500.00	Strawberry Tea & Bake Sale		
Ponoka County West District Fire Dept	\$ 500.00	2024 Fire Prevention Open House & Movie Night		
Rimbey & Area Community Wellness Assoc	\$ 500.00	Community Dinner		
Rimbey & Area Love My Garden	\$ 500.00	Rimbey & Area Love My Garden Tour		
Rimbey 4H Club	\$ 500.00	Rimbey 4H Public Speaking Competition		
Rimbey Agricultural Society	\$ 500.00	Country Fair		
Rimbey and District Old Timers Reunion	\$ 500.00	Rimbey & District Old Timers Reunion		
Rimbey Art Club	\$ 500.00	Alberta Cultural Days Annual Art Show		
Rimbey Chistian School	\$ 500.00	Rimbey Christian School Fundraising Banquet		
Rimbey Hospital Legacy Committee	\$ 500.00	Oktoberfest		
Rimbey Lions Club	\$ 500.00	Pancake Breakfast		
Rimbey Nursery School	\$ 500.00	RNS Spring Dance Fundraiser		
Rimbey Prom Committee	\$ 500.00	Rimbey Prom 2024		
Rimbey Sleigh Wagon & Saddle	\$ 500.00	Rimbey Annual Cutter Parade		
Rimbey Womens Conference	\$ 500.00	Rimbey Women's Conference		
TOTAL AMOUNT REQUESTED	\$ 10,000.00			





November 15, 2023

Town of Rimbey Box 350 Rimbey, Alberta T0C 2J0

Re: Municipal Support for the Red Deer River Watershed Alliance

Dear Town of Rimbey Council,

Hello, I am Francine Forrest, and I am reaching out on behalf of the Red Deer Watershed Alliance (RDRWA). As a municipality operating in the Red Deer River watershed, the Town of Rimbey is recognized as a vital partner in land and watershed management in the basin. Below is a brief update on the RDRWA's activities and information on ways you can help us achieve our shared watershed planning goals and participate in our 2024- 2025 funding process.

Who We Are

The RDRWA was established in 2005 and is one of 11 Watershed Planning and Advisory Councils (WPACs) which partner in the delivery of Alberta's Water for Life Strategy. Our vision is that the watershed will be healthy, dynamic, and sustainable through the efforts of the entire community. We are a multi-sector, not-for-profit organization that facilitates regional watershed management. Our renewed WPAC mandate and roles agreement with Environment and Protected Areas (2022) specifies RDRWA will lead an ongoing collaborative process to:

- report on the state of the watershed,
- further develop and implement the Integrated Watershed Management Plan (IWMP),
- inform, educate and engage on water literacy and watershed stewardship, and
- serve as a convenor and collaborator on watershed issues.

Benefits to Your Municipality

We are sending this letter, and the attached 'Our Common Water' Case for Support, to invite the Town of Rimbey to join other municipalities from across the watershed with a financial contribution in support of the RDRWA. Water is the foundation for the health and prosperity of local communities and the RDRWA recognizes the role of municipalities as major land and water use decision-makers and community leaders. The RDRWA can directly help to support your municipality through programming at the watershed-scale that influences the health of local watersheds and the water security for communities and industries. Over the past 18 years, the

Red Deer River Watershed Alliance 4918 59th Street Red Deer, Alberta T4N 2N1 T. 403.340.7379 F. 403.356.9189 E. info@rdrwa.ca www.rdrwa.ca





RDRWA has developed many resources and initiatives to maintain and protect watershed health. The RDRWA's works on regional watershed assessment, programming and planning initiatives which provides information to assist with local decision making with community benefits including: source protection, flood and drought resiliency, increased water literacy and recreational enjoyment.

Municipalities contribute approximately 20% of the RDRWA's annual funding, based on a recommended funding model of 50 cents per capita. Consistent municipal funding strengthens the RDRWA's ability to provide support to partner municipalities, advance integrated watershed management, engage different sectors, align monitoring initiatives and lead water literacy and environmental education efforts.

Update on Activities

Highlights from our 2022-2023 Annual Report and upcoming activities include:

- Watershed Assessment and Planning Resources: We produce technical reports and tools addressing watershed topics to assist municipalities with land and water resource management. Some initiatives are listed below.
 - Managing water and runoff: The RDRWA in partnership with the Nature 0 Conservancy of Canada developed an online map portal that also maps "hydrologically significant areas" across the watershed. This information can be used to inform decisions and help control runoff by prioritizing areas for development and restoration.
 - Flood and drought resilience: The RDRWA partnered with Fiera Biological 0 Consulting (2020 - present) to map riparian condition along over 10,000 km of shoreline in the Medicine-Blindman Rivers, Buffalo, Kneehills, Threehills, and Little Red Deer Rivers and Raven, Michichi and Rosebud rivers. The technical reports and municipal summaries support decision making and targeted restoration and conservation programming. Stay tuned for upcoming workshops on drought management.
 - State of the Watershed: The RDRWA is collaborating with partners to assess and 0 update its State of the Watershed Report (2009). Information will inform shared initiatives for Integrated Watershed Management Planning (IWMP).
- Education and Outreach: Our work reaches thousands of central Albertans every year. This year the RDRWA hosted and participated in summer outreach events to connect with over 5000 individuals. Events were for school groups and the general public. RDRWA also partnered with the Waskasoo Environmental Education society to deliver watershed educational programs to Grade 5 and Grade 8 students. The RDRWA has also connected with >3000 individuals on social media (Facebook, X) and through our monthly newsletter and website materials. We additionally developed a number of films on important topics including: source water, native trout, and riparian areas to increase water literacy.

Red Deer River Watershed Alliance 4918 59th Street Red Deer, Alberta T4N 2N1 T. 403.340.7379 F. 403.356.9189 E. info@rdrwa.ca www.rdrwa.ca





Convenor and Collaborator: We also provide forums for stakeholders to meet, share information, discuss water and watershed issues and priorities in the basin. This year our Fall forum and WPAC Summit brought partners from across Alberta and beyond to the basin for important discussions.



Stronger Together

Thank-you for considering this invitation to become a funding partner of the RDRWA. For interest and follow up invoicing, please contact Kelly Dodds at info@rdrwa.ca or by phone at 403-340-7379. Your support matters and we hope you will join the community of municipalities to collaborate on watershed management initiatives and help address our current and future shared water challenges.

Sincerely,

Francine Forest.

Francine Forrest, MSc. **Executive Director, RDRWA**

Stay Connected

229 of 244

Did you know that the RDRWA offers many ways to connect?

- Sign up for our monthly e-newsletter
- Check out water-related events on our community calendar
- Participate in our regular forums and events
- Request a presentation to Council and/or staff •
- Engage with our outreach and technical committees

Red Deer River Watershed Alliance 4918 59th Street Red Deer, Alberta T4N 2N1 T. 403.340.7379 F. 403.356.9189 E. info@rdrwa.ca www.rdrwa.ca



OUR COMMON WATER

PARTNERS IN WATERSHED MANAGEMENT

MUNICIPAL CASE FOR SUPPORT 2024-2025



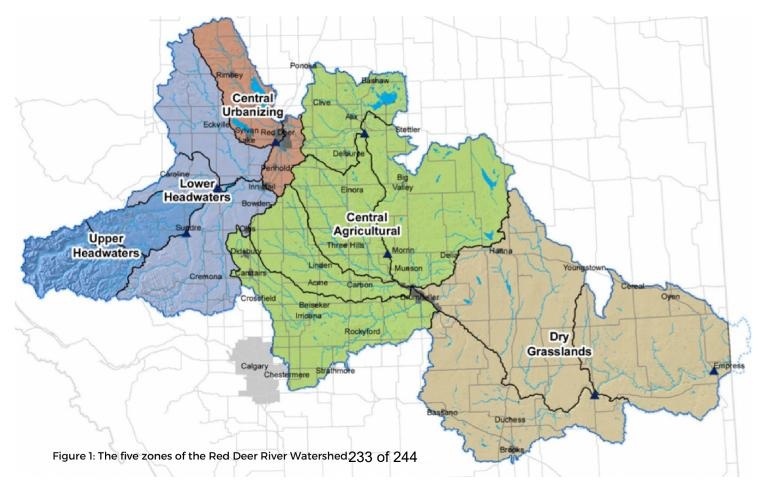


Who We Are

The Red Deer River Watershed Alliance (RDRWA) was established in 2005 as the official Watershed Planning and Advisory Council (WPAC) for the Red Deer River Watershed, as designated under the Government of Alberta's Water for Life Strategy. The Alliance leads on watershed planning, promoting beneficial management practices, fostering stewardship activities, reporting on the state of the watershed and educating users on the importance of water resources.

As the official provincial Watershed Planning and Advisory Council (WPAC) for the Red Deer River watershed, the RDRWA has a responsibility to ensure that we engage with many groups of people with diverse perspectives, values, interests, and concerns; which includes sectors such as agriculture, industry and municipalities, as well as the general public.

As a multi-sector organization, the RDRWA acts as a collaborative forum for stakeholders from across sectors to work together in support of a healthy, dynamic, and sustainable watershed. We all have a role to play in watershed management, and the RDRWA's primary role is one of connection - helping our community members and key stakeholders find meaningful opportunities to make a difference.





Help The RDRWA Support Municipal Leadership



WATER IS THE FOUNDATION FOR THE HEALTH AND PROSPERITY OF LOCAL COMMUNITIES

The health of the Red Deer River watershed is vital to:



Sourcewater Protection



Fisheries and Wildlife



Municipal Services



Flood and Drought Resilience



Wetlands and Riparian Areas



Recreation



Municipal Support For Watershed Management

Municipalities are leaders and important land-use decision-makers in the Red Deer River watershed. The Red Deer River watershed is home to two cities (Red Deer and Brooks), 22 towns, 20 counties and specialized municipalities, 80 villages and hamlets, and 10 summer villages.

Many of these local governments support watershed initiatives by donating \$0.50 for every resident within their part of the watershed to the RDRWA, proving there is power in numbers.

This funding enables the RDRWA to continue our work on watershed planning, developing resources and tools, delivering environmental education programming, engaging with community members, hosting regular forums and events, and helping to meet your needs as a municipality.



The Red Deer River Watershed Alliance works collaboratively with a wide range of sectors, communities and perspectives.

PARTNERS IN WATERSHED MANAGEMENT

Municipalities contribute approximately 20% of the RDRWA's annual funding, based on a funding model of just 50 cents per capita. Municipal funding helps secure grants and strengthens the RDRWA's ability to provide support to partner municipalities, advance integrated watershed management, engage different sectors, and lead water literacy and environmental education efforts.



Advancing Watershed Management: RDRWA and Your Municipality

The RDRWA's work benefits your municipality through programming that influences the health of local watersheds and the water security of communities and industries.

The RDRWA is working to update its State of the Watershed Report and further develop of the Integrated Watershed Management Plan. We welcome the involvement and engagement of municipal partners throughout this process.

We encourage municipalities to consult our educational and technical resources via www.rdrwa.ca or to contact the RDRWA for support.

WE WORK WITH A WIDE RANGE OF PARTNERS TO EXPLORE INNOVATIVE SOLUTIONS TO WATER MANAGEMENT CHALLENGES.



In 2023, we focused on improving programming for our municipalities, recognizing the role of municipalities as major land-use decision-makers and community leaders.



Watershed Video Resources

The RDRWA created a short film, Riparian Ecosystems to raise awareness about the importance of natural infrastructure in flood and drought resilience in the Red Deer River watershed.

RDRWA has also created additional videos on the following topics: source waters, municipal planning, gravel-bed rivers, climate change and native trout.



Working For You

We strive to be a resource for municipalities to learn about the watershed and specific actions that can be taken to support watershed health.

To assist municipalities with land and water resource management, we facilitate communication on watershed planning and produce technical reports and tools addressing watershed topics (e.g., source protection, riparian health, water security, hydraulic fracturing). All of these resources are available to you at no charge and can help inform planning decisions.



Blueprint: An Integrated Watershed Management Plan for the Red Deer River Watershed on Water Quality (2016). The plan addresses two key areas: surface water quality and groundwater quality, recognizing that the two are fundamentally interconnected.



Hydraulic Fracturing Management Recommendations and Fact Sheet (2020).

The Red Deer River Watershed Alliance developed a fact sheet on hydraulic fracturing trends in the basin and nine high-level management recommendations in response to stakeholder and community concerns related to hydraulic fracturing activity and potential implications for the Red Deer River watershed.



Mapping Hydrologically Significant Areas (2021).

The Red Deer River Watershed Alliance partnered with the Nature Conservancy of Canada to map "hydrologically significant areas" across the watershed and to develop an online map portal. This practical tool can be used to inform planning and management decisions.



Source Water Video

The RDRWA created a short film 'Source Waters' to raise awareness about the Red Deer River watershed and the importance of water in central Alberta. The film follows the journey of the river from tip to toe, and features a range of experts and municipal leaders.



Mapping Riparian Condition Reports (2020- present).

The Red Deer River Watershed Alliance partnered with Fiera Biological Consulting on three projects to assess over 10,000 km of riparian intactness (condition) along shorelines in the Medicine-Blindman subwatersheds (1), Buffalo, Kneehills, Threehills and Little Red Deer River subwatersheds (2) and Raven, Rosebud and Michichi subwatersheds (3) using a GIS-based approach. These studies provide important information to on prioritization of conservation and restoration efforts which contribute to longterm water quality and flood resilience benefits.



Your Support Matters

Stronger Together. The RDRWA works collaboratively with all levels of government to build partnerships and advance watershed management. Through support, you will be joining a community of other respected leaders, municipalities and sectors in shared watershed management.

Please consider supporting shared watershed management through a \$0.50 contribution per capita to the RDRWA annually. This funding is leveraged through support from a range of funders, including fellow municipalities, the provincial government, industry, and other granting streams.

The RDRWA would be pleased to work with your municipality to identify strategic ways forward on key and emerging land and water issues.



For more information, contact the RDRWA E: info@rdrwa.ca Tel: 403-340-7379

